Clean, cleaner, Cleanfix



**PRODUCT OVERVIEW 2024** 

RAGO5-2

.00

www.cleanfix.com

## Cleanfix Reinigungssysteme AG

Stettenstrasse 15 9247 Henau-Uzwil/SG Phone +41 71 955 47 47 info@cleanfix.com

## www.cleanfix.com



# **OVERVIEW**

## Dry and wet/dry vacuum cleaners

1	S10 Light	7
2	S10 plus	7
2	S10 plus HEPA	8
3	S10 plus SL	8
4	S08	9
5	BS360	10
6	RS05 Silent	10
7	RS05 CAS	11
8	RS08 B	11
9	SW20 plus	13
9	SW21 Combi	13
10	SW21 Aqua	14
11	SW22 / SW22 P	15
11	SW35 / SW35 P	16
12	SW60	17
	Overview nozzles	18



## **Spray-extraction machines**

1	TW300 S	20
2	TW411	20
2	TW412	21
3	TW600	21
4	Hurrican	21
5	TW1200	22
6	TW1250	22
7	TW Compact	23

#### Steam vacuum cleaner

24

8 DS5 / DS9c



#### Robots

Sc	rubber robots		
1	RA660 Navi M	41	
2	RA660 Navi XL	41	
Dr	y vacuum robot		
3	S170 Navi	13	1 a.c.



# **OVERVIEW**

## Scrubber dryers

1	RA405 B	24
2	RA431 E	27
3	RA501 E	27
4	RA395 IBC	28
2	RA431 B / RA431 IBC	29
5	RA435 IBC	30
3	RA501 B/ RA501 IBC	31
6	RA505 IBC	32
6	RA505 IBCT	33
7	RA605-2	34
8	RA705 IBC	35
9	RA565 IBC	37
10	RA805	38
11	RA905	39



# Single disc machines

53

Pads

Various designs and sizes

1	Scrubby	43
2	FloorMac	43
3	PowerDisc LS	44
4	R44-180	44
5	Duo Speed	45
6	PowerDisc HS	46
7	R44-450 High-Speed	46
8	PowerDisc HD	47
9	R44-120	47
10	E44 Excenter	48
11	E50x35 Excenter	48
12	R53-1100 Ultra High-Speed	49
13	AS05	49



# Sweeping / vacuum sweeping machines

1	HS770	51
2	KS650 IBC	51
3	KS1100 B	52
4	KS1100 B HD	52



5

# DRY AND WET VACUUM CLEANERS

٥

# **DRY VACUUM CLEANERS** Art.: Art.: 012.000 022.010 S10 plus

Strong suction power characterizes these extremely handy and compact devices. The small, quiet and robust power packs on 5 rollers are maneuverable and particularly user-friendly and can be stowed anywhere without any problems. Instead of technical refinements, the user benefits from proven robust quality and strong performance. Extensive accessories allow full cleaning even in corners and angles. All parts of the device are recyclable.

• Spare parts and service warranty for all S10 models

Nozzle and brush overview see page 18

• Cable strain relief • Multifunction handle



Large dust filter

Robust plug-in suction hose



2 positions for the suction tube support



Ergonomic and multi-function handle



5 castors for stability and maneuverability



See page 18

Technical data	S10 Light	S10 plus
Total power	850 W/230 V	850 W/230 V
Vacuum	250 mbar	250 mbar
Volume dustbag	121	121
Castors	5	5
Cable length	7.5 m	10 m
Weight	7 kg	9 kg
Measurements I/w/h	40/40/40 cm	40/40/49 cm

Scope of de	livery	S10 Light	S10 plus	
012.410	Metallic tube with clip	<b>a</b>	$\checkmark$	
645.002	Metallic tube (S10 requires 2 pcs.)	$\checkmark$	$\checkmark$	
012.567	Suction hose 2,2 m, with hand tube and missing air flap	$\checkmark$	$\checkmark$	
022.300	Dustbag basket with filter complete	$\checkmark$	$\checkmark$	
645.004	Upholstery nozzle		$\checkmark$	
645.006	Rubber crevice tool		$\checkmark$	
645.103	Combi nozzle		$\checkmark$	
645.107	Universal nozzle	$\checkmark$		
-	Bag, 1 piece (paper S10 Light / fleece S10 plus)	$\checkmark$	$\checkmark$	
Special acc	essories	S10 Light	S10 plus	
012.410C	Telescope vacuuming tube chrome-plated with sliding clamp		$\checkmark$	
022.015	Telescope vacuuming tube	$\checkmark$		
645.002B	Inox tube short	$\checkmark$	$\checkmark$	
022.320	Filter cloth	$\checkmark$	$\checkmark$	
022.430	Paper dustbag (5 pieces)	$\checkmark$	$\checkmark$	
022.431	Fleece bag (5 pieces)	$\checkmark$	$\checkmark$	
022.435A	Textile dustbag	1	1	



# **DRY VACUUM CLEANERS**



Art.:

#### 022.020

#### S10 plus SL

A small, quiet, agile and powerful vacuum cleaner with 4 castors. Instead of technical gimmicks the user benefits from a high standard, durable, quality product that ensures positive performance. An extremely user-friendly model with ergonomic and multifunctional handle.

- Slide guide with 2 movable and 2 fixed castors
- 2 positions for the suction pipe holder



Hepa Filter



Robust plug-in suction hose



Ergonomic and multi-function handle



2 movable and 2 fixed castors, rubberized



2 positions for the suction pipe holder



See page 18

· 5 castors for stability and maneuverability

• Hepa-Filtration / 99,997 Filtration performance

The proven S10 plus with hepa filter in the motor head.

• Special seals and special dust bags

S10 plus HEPA

Technical data	S10 plus HEPA	S10 plus SL
Total power	850 W/230 V	850 W/230 V
Vacuum	250 mbar	250 mbar
Volume dustbag	121	121
Castors	5	2/2
Cable length	10 m	10 m
Weight	9,2 kg	9 kg
Measurements I/w/h	40/40/49 cm	40/40/49 cm

Scope of delivery		S10 plus HEPA	S10 plus SL	
012.410C	Telescope vacuuming tube chrome-plated with sliding clamp		$\checkmark$	
012.410	Metallic tube with clip	$\checkmark$		
645.002	Metallic tube	$\checkmark$		
012.567	Suction hose 2,2 m, with hand tube	$\checkmark$	$\checkmark$	
022.300	Dustbag basket with filter complete		$\checkmark$	
022.450	Hepa filter cartridge	$\checkmark$		
645.004	Upholstery nozzle	$\checkmark$	$\checkmark$	
645.006	Rubber crevice tool	$\checkmark$	$\checkmark$	
645.103	Combi nozzle	$\checkmark$	$\checkmark$	
-	Dustbag	$\checkmark$	$\checkmark$	

Special acc	essories	S10 plus HEPA	S10 plus SL	
012.410C	Telescope vacuuming tube chrome-plated with sliding clamp	$\checkmark$		
645.002B	Inox tube short	$\checkmark$	$\checkmark$	
022.433	Paper dustbag (5 pieces)	$\checkmark$		
022.320	Filter cloth		$\checkmark$	
022.430	Paper dustbag (5 pieces)		$\checkmark$	
022.431	Fleece bag (5 pieces)		$\checkmark$	
022.435A	Textile dustbag		$\checkmark$	
-	Nozzle and brush overview see page 18	$\checkmark$	$\checkmark$	

#### S10 plus HEPA

8

Also available as a slide vacuum cleaner (with 2 fixed wheels) on request.



# **DRY VACUUM CLEANERS**



Compact vacuum cleaner with two large rear wheels makes the vacuum cleaner easy to guide. Easy handling thanks to low weight.

#### • Filter cartridge included

• Dust bag included

Technical data	S08	
Total power	850 W /230 V	
Vacuum	210 mbar	
Volume dustbag	71	
Castors	4	
Cable length	15 m	
Weight	7 kg	
Measurements I/w/h	39 / 41 / 43 cm	Filter ar

Scope of d	elivery	S08	
008.100	Suction hose with hand tube	$\checkmark$	
008.101	Combi nozzle	$\checkmark$	
008.102	Rubber crevice tool	$\checkmark$	
008.103	Upholstery nozzle	$\checkmark$	
008.104	Metallic tube	$\checkmark$	
008.105	Filter mat	$\checkmark$	
008.107	Filter cartridge	$\checkmark$	
-	Dustbag (1 pcs.)	$\checkmark$	

Special acc	essories	S08	
008.106	Fleece bag (10 pieces)	$\checkmark$	
008.107A	Filter cartridge HEPA	$\checkmark$	







9

## UPRIGHT VACUUM CLEANER



Art.: 365.000

#### BS360 Eco

High-performing and handy vacuum and floor brushing machines with two motors. The roller brush with four height settings makes the cleaner suitable for all kinds of carpets. Stubbornly adhering dirt particles such as threads or hairs are loosened from the fibers and vacuumed up, and the carpet is brushed up again.

Scope of delivery

Complete suction tube

Adjustable carrying frame

Metallic tube (2 pieces needed)

o too

Suction hose 1,5 m, with hand tube

Rubber crevice tool

Carrying strap RS05

Fleece bag (5 pieces)

Cable assembly discharge

Nozzle and brush overview see page 18

Textile dustbag

Upholstery nozzle

Pubbor

355.030

355.134

025.050

025.150

025.164

645.002

645.004

645.006

025.431

025.435

P375

# **BACKPACK VACUUM CLEANER** Art.: 025.000

**RSO5** Silent

The ergonomically adapted support frame of this lightweight dry vacuum cleaner ensures fatigue-free working even after hours. The practical backpack design favors the radius of action and guarantees efficient cleaning of textile floor coverings and hard surfaces such as parquet, linoleum and stone. A further operating convenience is the suction power control integrated in the handle.

**RS05** Silent

 $\checkmark$ 

1

1



Roller brush with 4 height settings



Exhaust air filter HEPA





Large dustbag

Technical data	BS360 Eco	RS05 Silent
Total power	875 W	650 W/230 V
Vacuum	128,5 mbar	250 mbar
Volume dustbag	51	4,51
Working width	36 cm	
Brush revolutions	3150 U/min	
Cable length	12 m	15 m
Weight	9 kg	4,8 kg
Measurements I/w/h	27 / 36 / 124 cm	28/29/57 cm







Ergonomic comfor-table carrying frame

045.000	Rubbel clevice tool		V	
645.200	.200 Hard floor nozzle with brush strip, 30 cm		$\checkmark$	
-	Fleece bag (1 pcs.)		$\checkmark$	
Special accessories		BS360 Eco	RS05 Silent	
355.001	Paper dustbag (10 pcs.)	$\checkmark$		
365.001	Textile dustbag white with Velcro	$\checkmark$		
355.121	Brush stripes BS360	$\checkmark$		
365.045	Exhaust air filter HEPA	$\checkmark$		
022.015	Telescope vacuuming tube		$\checkmark$	
645.002B	Inox tube short		$\checkmark$	

1

BS360 Eco

 $\checkmark$ 

# **BACKPACK VACUUM CLEANERS WITH BATTERY**



#### **RSO5 CAS**

The ergonomic backpack vacuum cleaner with the cross-manufacturer rechargeable battery system from CAS (Cordless Alliance System), ensures unlimited and safe work without cables. The control unit on the carrying strap allows easy switching from standard to the quieter, but still efficient, ECO mode with up to 60 minutes runtime (depending on battery size).

**Technical data** 

Total power max.

Scope of delivery

Suction hose 1,5 m, with hand tube

Suction hose 1,5 m, with hand tube

Adjustable carrying frame

Telescope vacuuming tube

Metallic tube (2 pieces needed)

Lithium battery 24 V / 12.8 Ah

Battery charger 24 V / 60 W

Hard floor nozzle with brush strip, 30 cm

Carrying strap RS05

Upholstery nozzle

Rubber crevice tool

Fleece bag (1 piece)

Combi nozzle

025.050

029.038

025.150

025.164

022.015

645.002

645.004

645.006

646.200

645.103

029.037 029.041



RS08 B is ideal for cleaning places where space is limited, for example between rows of seats in cinemas, auditoriums, theatres, trains, buses and airplanes, or where space is at a premium. Can also be used wherever there are no sockets. Perfect for cleaning stairs and stairwells. The use of a high-performance lithium-ion battery allows working for up to 60 minutes. The low carrying weight of only 6 kg (battery included) enables fatigue-free and comfortable working.

> **RS08 B** 300 W/24 V3

100 mba

**RS08** B

 $\checkmark$ 

 $\checkmark$ 

1

 $\checkmark$ 



Can be adapted for left and right hander



Battery holder on the side of the cleaner



Control unit on the carrying strap



Ergonomic comfortable carrying frame

Vacuum	210 11001	TOOTIDUI
Volume dustbag	4.5	4.51
Weight without / with batteries	5.5 kg / 7.5 kg	6 kg / 8 kg
Measurements I/w/h	28 / 37 / 57 cm	21/30/71 cm
Battery technology	Li-Ion	Li-Ion
Maximum running time	up to 60 min	up to 60 min
Battery charging time	10.0 Ah: 93 min / 5.5 Ah: 43 min	6 h

RS05 CAS

210 mba

RS05 CAS

 $\checkmark$ 

1

1

 $\checkmark$ 

7

600 W / 36 V



Very slim design



Ergonomic comfortable carrying frame



Battery with charger

Special accessories		RS05 CAS	RS08 B
025.510	CAS battery 5.5 Ah (1 pcs) *	$\checkmark$	
025.511	CAS battery 10 Ah (1 pcs) *	$\checkmark$	
025.513	CAS charger duo	$\checkmark$	
645.002B	Inox tube short	$\checkmark$	$\checkmark$
025.431	Fleece bag (5 pieces)	$\checkmark$	
025.435	Textile dustbag	$\checkmark$	
022.015	Telescope vacuuming tube		$\checkmark$
029.026	Motor protection filter		$\checkmark$
029.034	Filter cartridge		$\checkmark$
029.039	Fleece bag (5 pieces)		$\checkmark$
-	Nozzle and brush overview see page 18	$\checkmark$	$\checkmark$

\* One RS05 CAS backpack vacuum cleaner requires two batteries with one charger.

# **DRY VACUUM ROBOT WITH DOCKING STATION**



#### S170 Navi

Professional dry vacuum robot with docking station and battery, optional with fleet management

A unique dry vacuum cleaning robot concept specially developed for professional use on hard floors and short pile carpets up to 300 m<sup>2</sup> per unit. It cleans independently according to a systematic algorithm (no chaotic random cleaning) and intelligently adapts to changes in its environment. The docking station charges the battery and empties the dust tank fully automated. Once charging/dust emptying is complete, the robot continues cleaning at the previous position.

Thanks to the docking station with suction function, there is no need for daily dust tank emptying, which significantly reduces the maintenance workload. The roller brush with rubber blades and brushes helps to collect even deep-seated dirt. The built-in HEPA filter and regular vacuuming help to reduce the dust pollution in your facilities and thus increase the well-being of your employees and customers.

The S170 Navi cleans on-demand or on schedule, 24/7, completely autonomously. FieldBots fleet management makes it possible to centrally control several hundred robots.

Technical data	S170 Navi	Technical data	S170 Navi
Working without / with side brush	170 mm / 275 mm	Battery type	Lithium-ion
Capacity Dust tank	0.281	Climbing ability	≤ 20 mm
Capacity Dust Collector	3.4	Dimensions robot (L x W x H)	350 x 350 x 98 mm
Surface (1 charge)	bis zu 320 m <sup>2</sup>	Dimensions Docking station (L x W x H)	202 x 282 x 361 mm
Recommended use	20-300 m <sup>2</sup>	Mains voltage	110-240 VAC
Cleaning pattern	systematically	Mains frequency	50/60 Hz
Battery capacity	5'200 mAh	Communication	WLAN
Battery running time	up to 250 min	Dust ilter	HEPA
Battery charging time	5.5-6 h	Sensors	Bumper, Ultrasound, LiDAR

Scope of delivery		<b>S170 Navi</b>	
-	Docking station with suction function	$\checkmark$	
-	Lithium-ion battery	$\checkmark$	
017.470	Cylindrical Brush with rubber blades and brushes	$\checkmark$	
017.059	Side brush	$\checkmark$	
017.431	Fleece bag	$\checkmark$	
017.450	Filter kit for dust container (coarse dirt filter, HEPA filter and sponge)	$\checkmark$	
017.080	Remote control	$\checkmark$	
-	Cleaning tool (brush and knife)	$\checkmark$	

Software	(1-year licence for 1 robot)	<b>S170 Navi</b>
017.050	FieldBots OS (1-year licence for 1 robot) Cloud-based robot fleet management Software: Control and fleet management by FieldBots. Planner + group start / maintenance view / statistics and reports / for mobile, tablet and PC	$\checkmark$



For areas up to 300m<sup>2</sup> and with up to 250 min. battery life.



Built for fleet use



Automatic mapping, virtual walls and laser navigation (LiDAR).







#### SW20 plus

The versatile universal unit is distinguished by its special flexibility. A robust high-performance unit, the vacuum cleaner and water extraction functions are combined in one appliance.

- Multifunction handle
- Patented float system

**Technical data** 

Total power

Volume tank

Castors Cable length

Measurements I/w/h

Scope of delivery 014.600

Fleece dustbag (1 piece)

Weight

020.567

021.601

022.015A

645.003

645.004

645.006

645.103

646.100

646.200

646.300

20122519

645.002A

Vacuum Volume dustbag

#### SW21 Combi

Robust and flexible, the perfect model for small to medium areas. For operators who require a high-performance wet / dry vacuum cleaner, with added benefits for easy operation.

SW21 Combi

210 mbar

201 241

4

10 m

. /

12,7 kg

42/42/65 cm

1100 W/230 V

- Large wheels
- Patented float system



New filter system with sensational separation even with foamy liquids



Simple mounting and dismounting of suction hose



Accessories



Simple dismantling and cleaning



SW21 Large wheels provide maximum maneuverability and ease of use

elivery	SW20 plus	SW21 Combi
Float insert complete		$\checkmark$
Suction hose 3 m, with hand tube	$\checkmark$	$\checkmark$
Float insert complete	$\checkmark$	
Telescope vacuuming tube inox		$\checkmark$
Inox tube with clip	$\checkmark$	
Inox tube 50,5 cm	$\checkmark$	
Upholstery nozzle	$\checkmark$	$\checkmark$
Rubber crevice tool	$\checkmark$	$\checkmark$
Combi nozzle	$\checkmark$	$\checkmark$
Water suction nozzle, 30 cm		$\checkmark$
Hard floor nozzle with brush strip, 30 cm		$\checkmark$
Water suction nozzle, 37 cm	$\checkmark$	
Dustbag basket with filter complete	$\checkmark$	$\checkmark$
Paper dustbag (1 piece)	$\checkmark$	
Elever destables (1 stors)		1

SW20 plus

210 mbar

151

161

10 m

10 kg

5

1100 W/230 V

38/38/59 cm

Special accessories SW20 plus		SW21 Combi		
645.002B	Inox tube short	$\checkmark$	$\checkmark$	
022.015A	Telescope vacuuming tube inox	$\checkmark$		
014.430	Fleece dustbags (5 pieces)		$\checkmark$	
020.320	Filter cloth	$\checkmark$	$\checkmark$	
020.430	Paper dustbag (10 pieces)	$\checkmark$	$\checkmark$	
687011290	Paper filter (10 pieces)		$\checkmark$	
-	Nozzle and brush overview see page 18	$\checkmark$	$\checkmark$	



High performance and uncompromisingly. The model for professionals who require a heavy-duty wet pick up vacuum with long lasting accessories. This SW21 Aqua is also perfect in combination with the use of Cleanfix single disc machines.

• Patented float system

Technical data	SW21 Aqua	
Total power	1100 W / 230 V	
Vacuum	210 mbar	
Volume dustbag	201	
Volume tank	241	
Castors	4	
Cable length	10 m	
Weight	12,7 kg	New filter sys with sensatio
Measurements I/w/h	42/42/65 cm	with sensation

Scope of de	livery	SW 21 Aqua	
014.567	Set of 2 Inox tubes bent, Ø 38 mm	$\checkmark$	
014.569	Suction hose 4 m, Ø 38 mm	$\checkmark$	
014.600	Float insert complete	$\checkmark$	
646.300	Water suction nozzle, 37 cm	$\checkmark$	

Special accessories		SW 21 Aqua	
014.430	Fleece bags (5 pieces)	$\checkmark$	
20122519	Dustbag basket with filter complete	$\checkmark$	
-	Nozzle and brush overview see page 18	$\checkmark$	



New filter system with sensational eparation even with foamy liquids



Wet tools and inox tubes



Hard floor and water suction tool



See page 18





The small wet / dry vacuum cleaners with high suction power for professional use. Easy to transport thanks to 4-wheel chassis.

- High suction power
- High-quality stainless steel tank
- Stainless steel suction tube

- High suction power
- High-quality plastic tank
- Stainless steel suction tube

Technical data	SW22	SW22 P	
Total power	1400 W / 230 V	1400 W / 230 V	
Vacuum	245 mbar	245 mbar	Ë
Volume tank	201	201	
Working width	37 cm	37 cm	
Cable length	10 m	10 m	High quality tan made of stainles
Weight	13 kg	13 kg	made of stainles
Measurements I/w/h	42 / 42 / 63 cm	42 / 42 / 63 cm	steel (SW22) o plastic (SW22 F
Number of motors	1	1	

Scope of d	elivery	SW22	SW22 P	
011.567A	Suction hose complete	$\checkmark$	$\checkmark$	
011.003A	Inox tube complete	$\checkmark$	$\checkmark$	
011.400	Hard floor nozzle with brush strip, 37 cm	$\checkmark$	$\checkmark$	
011.300	Water suction nozzle, 37 cm	$\checkmark$	$\checkmark$	
011.004	Dropery brush	$\checkmark$	$\checkmark$	
011.006	Rubber crevice tool	$\checkmark$	$\checkmark$	
027.440	Large-area filter	$\checkmark$	$\checkmark$	
-	Fleece dustbag	$\checkmark$	$\checkmark$	

Special ac	cessories	SW22	SW22 P	l
027.430	Fleece dustbags (5 pieces)	$\checkmark$	$\checkmark$	



ank less or 2 P)



Motor head with float



Fleece dustbags



SW22/SW35/SW60



Accessories nozzles



The small wet / dry vacuum cleaners with high suction power for professional use. Easy to transport thanks to 4-wheel chassis.

- High-quality stainless steel tank
- High suction power
- Stainless steel suction tube

- High-quality plastic tank
- High suction power
- Stainless steel suction tube

Technical data	SW35	SW35 P	
Total power	1400 W / 230 V	1400 W / 230 V	
Vacuum	245 mbar	245 mbar	Ë
Volume tank	351	35	
Working width	37 cm	37 cm	
Cable length	10 m	10 m	High quality tan made of stainles
Weight	15.4 kg	15.4 kg	made of stainles
Measurements I/w/h	42 / 42 / 78 cm	42 / 42 / 78 cm	steel (SW35) or plastic (SW35 P
Number of motors	1	1	plustic (30033 F

Scope of de	elivery	SW35	SW35 P	
011.567A	Suction hose complete	$\checkmark$	$\checkmark$	
011.003A	Inox tube complete	$\checkmark$	$\checkmark$	
011.400	Hard floor nozzle with brush strip, 37 cm	$\checkmark$	$\checkmark$	
011.300	Water suction nozzle, 37 cm	$\checkmark$	$\checkmark$	
011.004	Dropery brush	$\checkmark$	$\checkmark$	
011.006	Rubber crevice tool	$\checkmark$	$\checkmark$	
037.440	Large-area filter	$\checkmark$	$\checkmark$	
-	Fleece dustbag	$\checkmark$	$\checkmark$	

Special ac	cessories	SW35	SW35 P	
037.430	Fleece dustbags (5 pieces)	$\checkmark$	$\checkmark$	



Fleece dustbags

Large-area filter





Motor head with float



Wet / dry vacuum cleaner, with 3 motors, with high suction power for professional use. Thanks to its four wheels, it is easy to transport. High-quality stainless steel container and stainless steel tubes.

- 3 suction motors
- Stainless-steel tank

Technical data	SW60	
Total power	3 x 1000 W / 230 V	
Vacuum	180 mbar	
Volume tank	501	
Working width	37 cm	TIP
Cable length	12 m	
Weight	33 kg	
Measurements I/w/h	68 / 50 / 76 cm	Motor head with float
Number of motors	3	Hout

Scope of delivery		SW60	
011.567A	Suction hose	$\checkmark$	
011.003A	Inox tube complete	$\checkmark$	
011.400	Hard floor nozzle with brush strip, 37 cm	$\checkmark$	
011.300	Water suction nozzle, 37 cm	$\checkmark$	
011.004	Dropery brush	$\checkmark$	
011.006	Rubber crevice tool	$\checkmark$	
-	Dustbag	$\checkmark$	

Special ac	cessories	SW60	
011.430	Paper dustbag (5 pieces)8	$\checkmark$	





Hose for emptying



Large filter for dry cleaning



#### SW22/SW35/SW60



Accessories nozzles

# **OVERVIEW NOZZLES**

	ArtNo.	Description	S10 models	SW20 plus	SW21 Combi	SW 21 Aqua	RS05 Silent	RS05 CAS	RS08 B
4	645.004	Upholstery nozzle nozzle length 13 cm, ø35 mm	$\checkmark$	$\checkmark$	$\checkmark$		$\checkmark$	$\checkmark$	$\checkmark$
	645.005	Dropery brush brush length 7 cm, ø35 mm	$\checkmark$	$\checkmark$	$\checkmark$		$\checkmark$	$\checkmark$	$\checkmark$
	645.011	Brush nozzle round brush diameter 7,5 cm, ø35 mm	$\checkmark$	$\checkmark$	$\checkmark$		$\checkmark$	$\checkmark$	$\checkmark$
	645.013	Universal hand brush brush length 13cm, ø35 mm	$\checkmark$	$\checkmark$	$\checkmark$		$\checkmark$	$\checkmark$	$\checkmark$
	645.006	Rubber crevice tool total length 15,5 cm, ø35 mm	$\checkmark$	$\checkmark$	$\checkmark$		$\checkmark$	$\checkmark$	$\checkmark$
	645.009	Rubber crevice tool long total length 30 cm, ø35 mm	$\checkmark$	$\checkmark$	$\checkmark$		$\checkmark$	$\checkmark$	$\checkmark$
	645.012	Flexible crevice nozzle XL total length 48 cm, ø35 mm	$\checkmark$	$\checkmark$	$\checkmark$		$\checkmark$	~	
ELE	645.103	Combi nozzle 26 cm, ø35 mm	$\checkmark$	$\checkmark$	$\checkmark$		$\checkmark$	$\checkmark$	$\checkmark$
	645.107	Universal nozzle, ø35 mm	$\checkmark$	$\checkmark$	$\checkmark$		$\checkmark$	$\checkmark$	$\checkmark$
	646.200	Hard floor nozzle with brush strip, 30cm, ø35 mm	$\checkmark$	$\checkmark$	$\checkmark$		$\checkmark$	$\checkmark$	
$\checkmark$	646.710	Hard floor nozzle with brush strip, 36 cm, ø35 mm	$\checkmark$	$\checkmark$	$\checkmark$		$\checkmark$	$\checkmark$	
$\checkmark$	646.720	Hard floor nozzle with natural bristles, 33 cm, ø35 mm	$\checkmark$	$\checkmark$	$\checkmark$		$\checkmark$	~	$\checkmark$
	646.600	Turbo brush with air drive, 16 cm, ø35 mm	$\checkmark$	$\checkmark$	$\checkmark$		$\checkmark$	$\checkmark$	
	646.530	Turbo brush with air drive, 28 cm, ø35 mm	$\checkmark$	$\checkmark$	$\checkmark$		$\checkmark$	~	
	645.015	Tube brush ø100 mm, ø35 mm	$\checkmark$	$\checkmark$	$\checkmark$		$\checkmark$	$\checkmark$	
	645.014	Tube brush ø200 mm, ø35 mm	$\checkmark$	~	$\checkmark$		$\checkmark$	$\checkmark$	
X	646.100	Water suction nozzle 30 cm, ø35 mm		$\checkmark$	$\checkmark$	$\checkmark$			
4	646.300	Water suction nozzle 37 cm, ø35 mm		$\checkmark$	$\checkmark$	$\checkmark$			
	645.016	Adapter sleeve ø32 to ø35 mm							
	645.017	Adapter sleeve ø35 to ø32 mm							

~

# SPRAY-EXTRACTION MACHINES

cleanfix

0.0

00

Product overview 2024 cleanfix.com

# **SPRAY-EXTRACTION MACHINES**



The little professional spray-extractor TW300 S is a compact power package on 4 castors. Carpet washing, hard floor cleaning, vacuum cleaning and water pick up in one machine.



#### TW411

Spray extraction machine for textile surfaces such as carpets, upholstery or car interiors. Thanks to the compact and lightweight construction ideal for basic cleaning of small to medium sized surfaces. Easily removable dirty water tank allows a efficient operation. The powerful suction results in a fast dried surface, the optional hard floor adapter allows cleaning of stone- or other hard floors.







Detachable dirty water tank



Scope of delivery		TW300S	TW411	
043.560	Spray and suction hose complete 2,2 m		$\checkmark$	
606.000.4	Carpet adapter 1 jet, 23 cm, with plastic hand tube		$\checkmark$	
606.000	Carpet adapter 1 jet, 26 cm, with plastic hand tube	$\checkmark$		
P562	Suction hose 3 m	$\checkmark$		
P566B	Spray hose 3,2 m	$\checkmark$		

Special acc	essories	TW300S	TW411	
606.000.1	Carpet adapter, 1 jet 26 cm, with inox hand tube	$\checkmark$		
606.000.2	Carpet adapter, 1 jet 23 cm, with plastic hand tube	$\checkmark$		
606.000.3	Carpet adapter, 1 jet 23 cm, with inox hand tube	$\checkmark$	$\checkmark$	
607.000	Stair tool, 1 jet 23 cm	$\checkmark$	$\checkmark$	
617.000	Upholstery tool 8 cm, PVC, anthracite, with nozzle inside	$\checkmark$	$\checkmark$	
618.000	Upholstery tool 9 cm, alu, with nozzle outside	$\checkmark$	$\checkmark$	
622.000	Wall and ceiling tool, 9 cm	$\checkmark$	$\checkmark$	
641.000	Dustbag (10 pieces)	$\checkmark$		
645.000	Dust set with 7 parts	$\checkmark$		
646.100	Water suction nozzle, 30 cm	$\checkmark$		
P600W	Hard floor tool for nozzle 23 cm		$\checkmark$	



Extremely manageable



Easy to empty of the detachable dirty water tank



Easy to handle/ transport



Thanks to the optional slide P600W, it's possible to clean even hard floors

# **SPRAY-EXTRACTION MACHINES**



#### **TW412**

Spray extraction machine for professional use. Thanks to the compact and lightweight construction ideal for basic cleaning of small to medium sized surfaces. The same machine like the TW411, but with two pumps and two jet carpet adapters for a higher spray quantity.



The extraction machine TW600 is compact in size and big in performance. Thanks to membrane tank also suitable for larger operations.



#### Easy to empty of dirty water tank

Easy to handle



Maximum capacity thanks to membrane tank



Upholstery tool (optional)



Stair adapter (optional)



Hard floor tool for nozzle (optional)

# Easy to empty of the detachable dirty water tank



Easy to handle / transport

Technical data	TW412	TW600
Area performance	30 – 40 m²/h	30 – 40 m²/h
Power rating fan max.	1100 W	1100 W
Power rating pump max.	70 W	80 W
Vacuum	210 mbar	190 mbar
Tank fresh/dirty water	10,5/91	28/301
Spray pressure	2,4 bar	5 bar
Spray rate	2,6 l/min	2,5 l/min
Air flow rate	54 l/sec	50 l/sec
Cable length	7,5 m	7,5 m
Weight	14 kg	21 kg
Measurements I/w/h	65/32,5/44 cm	53/36/69 cm

Scope of de	elivery	TW412	TW600
035.561	Spray and suction hose complete 3 m		$\checkmark$
602.000.1	Carpet adapter 2 jet, 26 cm, with inox hand tube		$\checkmark$
043.560	Spray and suction hose complete 2,2 m	$\checkmark$	
602.000.4	Carpet adapter 2 jets, 26 cm, with inox hand tube	$\checkmark$	

Special acc	essories	TW412	TW600	
602.000	Carpet adapter 2 jets, 26 cm with plastic hand tube		$\checkmark$	
606.000.3	Carpet adapter, 1 jet 23 cm with inox tube	$\checkmark$	$\checkmark$	
607.000	Stair tool, 1 jet 23 cm	$\checkmark$	$\checkmark$	
617.000	Upholstery tool 8 cm, PVC, anthracite, with nozzle inside	$\checkmark$	$\checkmark$	
618.000	Upholstery tool 9 cm, alu, with nozzle outside	$\checkmark$	$\checkmark$	
622.000	Wall and ceiling tool 9 cm	$\checkmark$	$\checkmark$	
P600W	Hard floor tool for nozzle 23 cm	$\checkmark$	$\checkmark$	
660.000	Pre-spray lance with 10m hose		$\checkmark$	

# **CARPET AND FLOOR DRYER**

#### Hurrican

Shortens the time to dry out cleaned areas. Gentle drying by room air. Due to this room air circulation no shrinking of any carpets can occur.



Technical data Hurricane 3-stufig 1200 W Total power Air circulation 105 m3/min Cable length 7 m Weight 18,5 kg 50 / 45 / 48 cm Measurements I/w/h Ventilation stages 76 dBA Noise level max. Quantity of circulating air max. 6200 m3 / h



# **SPRAY-EXTRACTION MACHINES**



**TW1200** 

Spray-extraction machine with a high suction performance for the professional cleaning of large areas with a spray pressure of 9 bar.



Spray-extraction machine with a high suction performance for the professional cleaning of large areas. The spray pressure is fully adjustable from 2 to 11 bar.







Easy to maintain



Stair climbing thanks to big castors



Technical data	TW 1200	TW1250
Total power	1700 W/230 V	1700 W/230 V
Vacuum	250 mbar	250 mbar
Tank fresh/dirty water	35/401	35/401
Pump pressure	9 bar	2–11 bar infinitely variable
Spray rate	bis 3,0 l/min	bis 3,6 l/min
Air flow rate	60 l/sec	60 l/sec
Vacuum width	30 cm	30 cm
Cable length	12.5 m	20 m
Weight	43 kg	44 kg
Measurements I/w/h	82/41/84 cm	82/41/84 cm

Scope of de	livery	TW 1200	TW 1250	
125.400	Spray and suction hose HP (high pressure), 4 m	$\checkmark$	$\checkmark$	
500.863	Extension cable 20 m	$\checkmark$	$\checkmark$	
611.000	Carpet adapter, 4 jet 30 cm, alu high pressure	$\checkmark$	$\checkmark$	

Special accessories		TW 1200	TW1250	
617.000	Upholstery tool 8 cm, PVC, anthracite, with nozzle inside	$\checkmark$	$\checkmark$	
618.000	Upholstery tool 9 cm, alu, with nozzle outside	$\checkmark$	$\checkmark$	
622.000	Wall and ceiling tool, 9 cm	$\checkmark$	$\checkmark$	
638.000	Hard floor adapter, 37 cm, Ø 38 mm	$\checkmark$	$\checkmark$	
681.000	Filling up hose for fresh water, 2 m	$\checkmark$	$\checkmark$	
660.000	Pre-spray lance with 10m hose	$\checkmark$	$\checkmark$	



Easy access to the tank



Easy to maintain



Stair climbing thanks to big castors



# **SPRAY-EXTRACTION MACHINE**



#### **TW Compact**

Highest cleanliness with spray, brush and vacuum. The exceptional carpet cleaning machine with brush action forwards and backwards cleaning. The ideal machine for professional cleaning of large areas. Push bar hinged. With it's adapter connection it is possible to clean corners, edges and stairs.

Technical data	TWCompact	
Total power	1600 W/230 V	
Vacuum	250 mbar	
Tank fresh/dirty water	36/451	
Pump pressure infinitely variable	5 bar	
Spray rate	2,6 l/min	
Air flow rate	60 l/sec	
Vacuum width	36 cm	Spraying and
Brush width	32 cm	absorbing forward and backward
Cable length	20 m	
Weight	45 kg	
Measurements I/w/h	100/45/103 cm	





**TWCompact** Scope of delivery 400.784 411.750 Water bucket, 12 |  $\checkmark$ Fresh water drain hose  $\checkmark$ Cylindrical brush white, soft Extension cable 20 m 420.472  $\checkmark$ 500.863 7

Special acc	essories	TWCompact
420.470	Cylindrical brush black, hard	$\checkmark$
420.011	Spray and suction hose complete 5 m, Ø 32 mm	$\checkmark$
602.000.1	Carpet adapter, 2 jet 26 cm, with inox hand tube	$\checkmark$
617.000	Upholstery tool 8 cm, PVC, anthracite, with nozzle inside	$\checkmark$
618.000	Upholstery tool 9 cm, alu, with nozzle outside	$\checkmark$
622.000	Wall and ceiling tool, 9 cm	$\checkmark$
632.000	Hard floor adapter, 37 cm, Ø 32 mm	$\checkmark$
681.000	Filling up hose for fresh water, 2 m	$\checkmark$
660.000	Pre-spray lance with 10m hose	$\checkmark$

# **STEAM VACUUM CLEANERS**



Art.: 055.000

#### DS5

The DS5 with its 4.5 bar boiler pressure and integral vacuum system, compactness and versatility make this system perfect for medium/ heavily soiled areas.

- Stainless steel construction
- · Continuous fill boiler (allowing refill at any time during operation)
- Non-marking castors

Scope of delivery 055.001 Vacu

055.004

055.006

055.008

055.010

055.002

055.022 055.023

055 025

Vacuum and steam hose 2.5m

Floor tool insert brush 30cm

Floor tool insert rubber 30cm

Floor tool insert carpet 30cm Vacuum and steam hose, 4 m detergent

Floor tool housing 30cm



Art.: 055.500

#### DS9c

The DS9c with its power and detergent facility lends itself to the ultimate cleaning tasks. With its 8 bar pressure steam, detergent and vacuum cleaning system, no challenge is too great for this top of the range model.

- With chemical and steam regulation function
- Stainless steel construction
- · Continuous fill boiler (allowing refill at any time during operation)

DS9c

 $\checkmark$ 

 $\checkmark$ 

• Non-marking castors

Technical data	DS5	DS9c	
Total power max	2950 W / 230 V	3000 W / 230 V	
Continuous fill	Yes	Yes	
Steam pressure	4.5 bar	8 bar	
Steam temperature at source	165° C	185° C	
Boiler	1.81	3.3	
Cold water tank (easy fill)	2.51	51	
Collection tank	121	12	
Working width	30 cm	40 cm	
Cable length	10 m	10 m	
Weight	25 kg	35 kg	
Measurements (I/w/h)	80x40x82 cm	70x45x97 cm	
Noise level	67 dB(A)	67 dB(A)	

DS5

 $\checkmark$ 

7

 $\checkmark$ 

 $\checkmark$ 

 $\checkmark$ 



Floor cleaning



Steam exhaust cleaning



Upholstery cleaning



Sanitary cleaning



With chemistry and steam regulation

033.002	Vacuulli alla stealli llose, 4 lli detergent		~	
055.005	Floor tool housing 40cm		$\checkmark$	
055.007	Floor tool insert brush 40cm		$\checkmark$	
055.009	Floor tool insert rubber 40cm		$\checkmark$	
055.011	Floor tool insert carpet 40cm		$\checkmark$	
055.003	Extension tube (1 pcs.)	$\checkmark$	$\checkmark$	
055.012	Wall- and window nozzle 25cm	$\checkmark$	$\checkmark$	
055.013	Upholstery tool	$\checkmark$	$\checkmark$	
055.016	Wall nozzle 15cm	$\checkmark$	$\checkmark$	
055.017	Wall nozzle insert brush 15cm	$\checkmark$	$\checkmark$	
055.018	Wall nozzle insert rubber 15cm	$\checkmark$	$\checkmark$	
055.019	Rubber crevice tool	$\checkmark$	$\checkmark$	
055.020	Steam jet nozzle long	$\checkmark$	$\checkmark$	
055.021	Steam jet nozzle short	$\checkmark$	$\checkmark$	
055.024	Service Kit	$\checkmark$	$\checkmark$	
-	Nylon brush for steam jet nozzle (1 pcs.)	$\checkmark$	$\checkmark$	
-	Brass brush for steam jet nozzle (1 pcs.)	$\checkmark$	$\checkmark$	
Special ac	cessories	DS5	DS9c	
055.014	Nylon brush steam jet nozzle (10 pcs.)	$\checkmark$	$\checkmark$	
055.015	Brass brush steam jet nozzle (10 pcs.)	$\checkmark$	$\checkmark$	

Steam jet nozzle short (plastic)

Triangular brush for steam jet nozzle (plastic)

Pin nozzle for steam jet nozzle (plastic)

# SCRUBBER DRYERS

RA605-2 Cleanfix



#### **RA405 B**

The RA405 B is a very flexible small scrubbing machine and indispensable for deep cleaning of all types of floors. It is suitable for smaller areas with corners and obstacles. The Eco mode allows a significant reduction in energy consumption and reduces the power of the vacuum motor by 33%, while maintaining the same drying performance.

• Extremely flexible, forward/backward and rotary movements are possible.



forward



backward



rotary movement

26

Technical data	RA405 B	
Total power	36 V	
Capacity fresh water tank	31	
Capacity dirty water tank	51	
Working width	40 cm	
Productivity rate theoretical	500 m <sup>2</sup> /h	
Brush speed	210 / min	
Brush size	2 x 20 cm	
Running time	1h	
Weight	28 kg	
Measurements I/w/h	48 / 40 / 122 cm	

Scope of d	elivery	RA405 B	
405.059	Scrubbing brush blue (2 pcs. needed)	$\checkmark$	
405.092	Lithium battery 36V	$\checkmark$	
405.093	Charger	$\checkmark$	

Special acce	accoriac	RA405 B
405.080LT	Rubber blade red, standard	√
405.083	Rubber blade oil and grease resistant	$\checkmark$
405.901.5	Pad red (5 pcs.)	$\checkmark$
405.902.5	Pad blue (5 pcs.)	$\checkmark$
405.903.5	Pad green (5 pcs.)	$\checkmark$
405.070	Driving disc (2 pcs. needed)	$\checkmark$
405.076	Silicium carbidee brush (2 pcs. needed)	$\checkmark$
405.0595K	Scrubbing brush 5K (2 pcs. needed)	$\checkmark$
405.059G	Scrubbing brush green (2 pcs. needed)	$\checkmark$
405.059R	Scrubbing brush red (2 pcs. needed)	$\checkmark$
405.059Y	Scrubbing brush yellow (2 pcs. needed)	$\checkmark$
405.044	Transformer 230V	$\checkmark$



Instrument panel



Two driving discs



Stainless steel brush head



Lithium battery



Battery charger





Brushes

Product overview 2024 cleanfix.com

# **SCRUBBER DRYERS ELECTRIC**



Art.: 432.000 Without suction nozzle



Art.: 501.000 Without suction nozzle





Large filling hole



Easy brush assembly



Easy emptying



Suction nozzle curved



Water regulator



Efficient motor protection thanks to float system

27

# RA501 E

RA431 E

Very tough scrubbing machines for middle-sized floor space in business and industry. Optimum cleaning results with high brush pressure. With big wheels the machine runs vibration free and copes well with obstacles. The machine pulls itself forward by using the brush rotation.

Technical data	RA431 E	RA501 E
Power supply	~ 230 V / 50 Hz	~ 230 V / 50 Hz
Power brush motor	1200 W	1400 W
Power suction motor	750 W	750 W
Vacuum	140 mbar	190 mbar
Capacity fresh water tank	35	351
Capacity dirty water tank	401	401
Working width	43 cm	51 cm
Productivity rate theoretical	1750 m²/h	2100 m²/h
Brush pressure	34 kg	34 kg
Brush revolutions	180 <sup>1</sup> /min	180 <sup>1</sup> /min
Weight (without battery)	62 kg	65 kg
Measurements I/w/h	80/43/73 cm	80/51/73 cm
Cable length	20 m	20 m

Scope of d	elivery	RA431 E	RA501 E	
500.863	Extension cable 20 m	$\checkmark$	$\checkmark$	
742.059	Scrubbing brush PPN 0,6, Ø 43 cm	$\checkmark$		
730.059	Scrubbing brush PPN 0,6, Ø 51 cm		$\checkmark$	

Suction no	ozzle	RA431 E	RA501 E	
432.025	Suction nozzle straight oil and grease resistant	$\checkmark$		
432.559	Suction nozzle curved, standard	$\checkmark$	$\checkmark$	
432.600	Suction nozzle curved oil and grease resistant	$\checkmark$	$\checkmark$	
501.025	Suction nozzle straight 80 cm, oil and grease resistant		$\checkmark$	

Special acc	essories	RA431 E	RA501 E	
681.000	Filling up hose for fresh water, 2 m	$\checkmark$	$\checkmark$	
435.083	Rubber blade oil and grease resistant (suction nozzle curved)	$\checkmark$	$\checkmark$	
435.080LT	Rubber blade standard (suction nozzle curved)	$\checkmark$	$\checkmark$	
430.080	Rubber blade oil and grease resistant (suction nozzle straight)	$\checkmark$		
430.082	Rubber blade standard (suction nozzle straight)	$\checkmark$		
560.080	Rubber blade oil and grease resistant (suction nozzle straight) 80 cm		$\checkmark$	
530.080	Rubber blade standard (suction nozzle straight) 80 cm		$\checkmark$	
742.070	Driving disc, Ø 39 cm	$\checkmark$		
694.322.5	Pad red, Ø 43 cm (5 Stk.) - more pads see page 53/54	$\checkmark$		
742.0595K	Scrubbing brush 5K, Ø 43 cm	$\checkmark$		
742.073	Exposed aggregate pavement brush, Ø 43 cm	$\checkmark$		
742.076	Silicium carbide brush	$\checkmark$		
730.070	Driving disc Ø 47 cm		$\checkmark$	
695.087.5	Pad red, Ø 50,8 cm (5 Stk.) - more pads see page 53/54		$\checkmark$	
730.0595K	Scrubbing brush 5K, Ø 51 cm		$\checkmark$	
730.073	Exposed aggregate pavement brush Ø 51 cm		$\checkmark$	
730.476	Silicium carbide brush, Ø 51 cm		$\checkmark$	
433.059	Scrubbing brush with splash guard PPN 0,6	$\checkmark$		



Art.: 395.000 Integrated charger, without battery



#### **RA395 IBC**

The ideal, handy scrubber-dryer for all medium sized hard floors in trade, shops, industry and gastronomy. Thorough cleaning with disc brush. Excellent suction performance. Suction beam can be lifted off. The telescopic handle can be adjusted manually for ergonomic working.

Technical data	RA395 IBC	
Power supply	12 V DC	
Power brush motor	280 W	
Power suction motor	175 W	
Vacuum	70 mbar	
Capacity fresh water tank	101	
Capacity dirty water tank	121	
Vacuum width	46 cm	E
Working width	39 cm	
Brush revolutions	185 <sup>1</sup> /min	
Productivity rate theoretical	1150 m²/h	
Brush pressure	26 kg	
Weight (without battery)	55 kg	•
Measurements I/w/h	77/46/65 cm	

Scope of de	livery	RA395 IBC
395.059	Scrubbing brush 15"	$\checkmark$
395.080LT	Rubber blade red, standard	$\checkmark$
395.350	Suction nozzle complete	$\checkmark$
395.905	Battery charger (integrated)	$\checkmark$

Special accessories RA395 IBC			
		KA373 IDC	
395.093	Battery 12V 54Ah C5, Eternity	$\checkmark$	
395.081	Rubber blade oil resistant	$\checkmark$	Easy cl
395.070	Driving disc 15"	$\checkmark$	eusy cli atto
800.902.5	Pad red ø 38,1 cm (5 pieces) - more pads see page 53/54	$\checkmark$	
395.073	Exposed aggregate pavement brush 15"	$\checkmark$	
395.076	Silicium carbide brush	$\checkmark$	







The dirty water tank is easily removable



Easy cleaning of the attachments



Simple access to battery



RA431 B: Art.: 436.000 Without charger, without battery, without suction nozzle

RA431 IBC: Art.: 436.015 Integrated charger, without battery, without suction nozzle

Very tough scrubbing machine for middle-sized floor space in business and industry. Optimum cleaning results with high brush pressure. With big wheels the machine runs vibration free and copes well with obstacles. The machine pulls itself forward by using the brush rotation.

Technical data	RA431 B	RA431 IBC
Power supply	– 24 V DC	– 24 V DC
Power brush motor	750 W	750 W
Power suction motor	400 W	400 W
Vacuum	110 mbar	110 mbar
Capacity fresh water tank	321	321
Capacity dirty water tank	381	381
Working width	43 cm	43 cm
Productivity rate theoretical	1750 m²/h	1750 m²/h
Brush pressure	47 kg	47 kg
Brush revolutions	160 <sup>1</sup> /min	160 <sup>1</sup> /min
Weight (without battery)	64 kg	64 kg
Weight (with battery)	122 kg	122 kg
Measurements I/w/h	85/43/80 cm	85/43/80 cm

Scope of d	lelivery	RA431 B	RA431 IBC	
742.059	Scrubbing brush PPN 0,6, Ø 43 cm	$\checkmark$	$\checkmark$	

Suction no	zzle	RA431 B	RA431 IBC	
432.020	Suction nozzle straight, standard	$\checkmark$	$\checkmark$	
432.559	Suction nozzle curved, standard	$\checkmark$	$\checkmark$	
432.600	Suction nozzle curved oil and grease resistant	$\checkmark$	$\checkmark$	

Special acc	essories	RA431 B	RA431 IBC	
500.092	Set of 2 gel batteries à 12 V/85 Ah (C5) Eternity	$\checkmark$	$\checkmark$	
686.100	Battery charger 24V/12A	$\checkmark$		
681.000	Filling up hose for fresh water, 2 m	$\checkmark$	$\checkmark$	
435.083	Rubber blade oil and grease resistant (suction nozzle curved)	$\checkmark$	$\checkmark$	
435.080LT	Rubber blade standard (suction nozzle curved)	$\checkmark$	$\checkmark$	
430.080	Rubber blade oil and grease resistant (suction nozzle straight)	$\checkmark$	$\checkmark$	
430.082	Rubber blade standard (suction nozzle straight)	$\checkmark$	$\checkmark$	
742.070	Driving disc, Ø 39 cm	$\checkmark$	$\checkmark$	
694.322.5	Pad red, Ø 43 cm (5 pieces) - more pads see page 53/54	$\checkmark$	$\checkmark$	
742.0595K	Scrubbing brush 5K, Ø 43 cm	$\checkmark$	$\checkmark$	
742.073	Exposed aggregate pavement brush, Ø 43 cm	$\checkmark$	$\checkmark$	
742.076	Silicium carbide brush	$\checkmark$	$\checkmark$	
436.115	Battery tray for non-maintenance-free batteries	$\checkmark$	$\checkmark$	
433.059	Scrubbing brush with splash guard PPN 0.6	$\checkmark$	$\checkmark$	





Large filling hole



Easy brush assembly



Easy emptying



Suction nozzle curved



Water regulator



Efficient motor protection thanks to float system



Art.: 435.015 Integrated charger, without battery

#### **RA435 IBC**

The compact and intelligent machine design is aimed at the daily cleaning of retail stores, hotels, offices and workshops. The self-explanatory and ergonomic operation of the RA 435 IBC can be integrated and used in the cleaning team in a versatile and efficient way. Due to the effective curved suction nozzle as well as the simple water regulation you will achieve a perfect cleaning result on all hard floors. You can also adjust the suction power by 3 positions according your needs. The 750 W powerful brush motor and the ergonomic, easy adjustable handle are further plus points. With the intelligent accessories such as the hook for the brush and the transport wheel for easy transfer and parking of the machine, you have everything you need.



Brush holder (optional)



Transport wheel for easy transfer (optional)

Scope of delivery 433.059 Scru

Scrubbing brush with splash guard PPN 0,6



Water suction set with hose and telescopic tube (optional)

Technical data	RA435 IBC
Power supply	– 24 V DC
Power brush motor	750 W
Power suction motor	450 W
Vacuum	50/130 mbar
Capacity fresh water tank	361
Capacity dirty water tank	40
Working width	43 cm
Suction nozzle width	76 cm
Productivity rate theoretical	1750 m²/h
Running time	up to 3h
Brush pressure	36 kg
Brush revolutions	160 <sup>1</sup> /min
Weight (with battery)	146 kg
Measurements I/w/h	95/43/78 cm
Noise level	from 65 dBA





Digital display, 3 positions for suction power



Water regulation





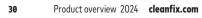
Dirty water tank

c	nocial acco	scorios	DA/35 IBC
- 4	32.559	Suction nozzle curved standard	$\checkmark$

RA435 IBC

Special acc	essories	KA435 IBC	
500.092	Set of 2 gel batteries à 12 V/85 Ah (C5) Eternity	$\checkmark$	
681.000	Filling up hose for fresh water, 2 m	$\checkmark$	
435.083	Rubber blade oil and grease resistant (suction nozzle curved)	$\checkmark$	
435.080LT	Rubber blade standard (suction nozzle curved)	$\checkmark$	
435.070	Driving disc, Ø 38 cm	$\checkmark$	
694.322.5	Pad red, Ø 43 cm (5 pieces) - more pads see page 53/54	$\checkmark$	
742.059	Scrubbing brush PPN 0,6		
742.0595K	Scrubbing brush 5K, Ø 43 cm	$\checkmark$	
742.073	Exposed aggregate pavement brush, Ø 43 cm	$\checkmark$	
742.076	Silicium carbide brush	$\checkmark$	

Optional		RA435 IBC	
435.243	Brush holder	$\checkmark$	
435.370	Attachment kit transport wheel	$\checkmark$	
435.410	Water suction set	$\checkmark$	





RA501 B: Art.: 501.010 Without charger, without battery, without suction nozzle

RA501 IBC: Art.: 501.015 Integrated charger, without battery, without suction nozzle

Very tough scrubbing machine for middle-sized floor space in business and industry. Optimum cleaning results with high brush pressure. With big wheels the machine runs vibration-free and copes well with obstacles. The machine pulls itself forward by using the brush rotation.

Technical data	RA501 B	RA501 IBC
Power supply	24 V DC	24 V DC
Power brush motor	1000 W	1000 W
Power suction motor	400 W	400 W
Vacuum	130 mbar	130 mbar
Capacity fresh water tank	321	321
Capacity dirty water tank	381	381
Working width	51 cm	51 cm
Productivity rate theoretical	2100 m²/h	2100 m²/h
Brush pressure	54 kg	54 kg
Brush revolutions	135 <sup>1</sup> /min	135 <sup>1</sup> /min
Weight (without battery)	65 kg	65 kg
Weight (with battery)	122 kg	122 kg
Measurements I/w/h	85/51/80 cm	85/51/80 cm

Scope of d	lelivery	RA501 B	RA501 IBC	
730.059	Scrubbing brush PPN 0,6, Ø 51 cm	$\checkmark$	$\checkmark$	

Suction no	ozzle	RA501 B	RA501 IBC	
432.559	Suction nozzle curved, standard	$\checkmark$	$\checkmark$	
432.600	Suction nozzle curved, oil and grease resistant	$\checkmark$	$\checkmark$	
501.025	Suction nozzle straight 80 cm, oil and grease resistant	$\checkmark$	$\checkmark$	

Special acc	essories	RA501 B	RA501 IBC	
500.092	Set of 2 gel batteries à 12 V/85 Ah (C5) Eternity	$\checkmark$	$\checkmark$	
686.100	Battery charger 24V/12A	$\checkmark$		
681.000	Filling up hose for fresh water, 2 m	$\checkmark$	$\checkmark$	
435.083	Rubber blade oil and grease resistant (suction nozzle curved)	$\checkmark$	$\checkmark$	
435.080LT	Rubber blade standard (suction nozzle curved)	$\checkmark$	$\checkmark$	
560.080	Rubber blade oil and grease resistant (suction nozzle straight) 80 cm	$\checkmark$	$\checkmark$	
530.080	Rubber blade standard (suction nozzle straight) 80 cm	$\checkmark$	$\checkmark$	
730.070	Driving disc Ø 47 cm	$\checkmark$	$\checkmark$	
695.087.5	Pad red, Ø 50,8 cm (5 pieces) - more pads see page 53/54	$\checkmark$	$\checkmark$	
730.0595K	Scrubbing brush 5K, Ø 51 cm	$\checkmark$	$\checkmark$	
730.073	Exposed aggregate pavement brush Ø 51 cm	$\checkmark$	$\checkmark$	
730.476	Silicium carbide brush, Ø 51 cm	$\checkmark$	$\checkmark$	
436.115	Battery tray for non-maintenance-free batteries	$\checkmark$	$\checkmark$	





Large filling hole



Easy brush assembly





Suction nozzle curved



Water regulator



Efficient motor protection thanks to float system



#### **RA505 IBC**

Shapely, robust scrubber dryer, ideal for hard and flexible floors for industries, retail and public environments. Traction occurs via brush rotation, means the machine pushes forward independently. All operational controls are very user friendly – a brush change is carried out in seconds. Ideal for middle sized surfaces.

Art.: 555.015 Integrated charger, without battery





Easy to use



Observation window / large tank opening



Easy to clean



Brush can be fixed



Edge cleaning

#### • Easy handling suction nozzle Integrated battery charger •

- Close turning radius •
- Traction via brush rotation, means the • machine pushes forward self-dependent
- Silent working

Technical data	RA505 IBC
Power supply	24 V DC
Power brush motor	750 W
Power suction motor	400 W
Vacuum	130 mbar
Capacity fresh water tank	551
Capacity dirty water tank	561
Vacuum width	88 cm
Working width	51 cm
Productivity rate theoretical	2100 m²/h
Brush pressure	48 kg
Brush diameter	51 cm
Weight without battery	100 kg
Weight with battery	164 kg
Measurements I/w/h	145/56/113 cm

Scope of de	elivery	RA505 IBC	
565.565A	Suction nozzle curved	$\checkmark$	
730.059	Scrubbing brush PPN 0,6, Ø 51 cm	$\checkmark$	

Special acc	essories	RA505 IBC
530.092	Set of 2 gel batteries à 12 V/105 Ah (C5) Eternity	$\checkmark$
681.004	Filling up hose for fresh water, 1,6 m	$\checkmark$
555.083	Rubber blade oil and grease resistant	$\checkmark$
555.080LT	Rubber blade standard	$\checkmark$
555.070	Driving disc Ø 47 cm	$\checkmark$
695.087.5	Pad red, Ø 50,8 cm (5 pieces) - more pads see page 53/54	$\checkmark$
730.0595K	Scrubbing brush 5K Ø 51 cm	$\checkmark$
730.073	Exposed aggregate pavement brush Ø 51 cm	$\checkmark$
730.476	Silicium carbide brush, Ø 51 cm	$\checkmark$



#### **RA505 IBCT**

Shapely, robust scrubber dryer, ideal for hard and flexible floors for industries, retail and public institutions. Forward/backwards working possible. The RA505 IBCT has a automatic traction, as well as environmentally friendly chemical dosing with the Cleanfix-Dosing-System (optional), ensures a high user friendliness. Ideal for middle sizes surfaces.

Art.: 555.055 Integrated battery charger and forward and backwards traction, without chemical dosing system, without battery

#### Art.:

555.010 Integrated battery charger and forward and backwards traction, with chemical dosing system, without battery

- Easy handling suction nozzle
- Easy understandable display •
- High cleaning power •
- Integrated battery charger
- Forward and backwards traction
- Automatic water dosing, depends on speed
- Chemical saving with Cleanfix dosing system (optional)







	CONTRACT OF	1	.51	
1.4	%	>	-	1
		1		1
		0.3	10	15

otional: chemical dosing



Floater with filter



Retainer for 5 liter canister



Optional filling hose

Technical data	RA 505 IBCT	
Power supply	24 V DC	Cle
Power brush motor	750 W	CC
Power suction motor	400 W	
Vacuum	130 mbar	
Capacity fresh water tank	55	%
Capacity dirty water tank	561	
Vacuum width	88 cm	
Working width	51 cm	
Productivity rate theoretical	2100 m²/h	
Brush pressure	48 kg	Opti
Brush diameter	51 cm	
Weight without battery	114 kg	
Weight with battery	178 kg	
Measurements I/w/h	145/56/113 cm	

Scope of delivery		RA505 IBCT (555.055)	RA505 IBCT (555.010)
565.565A	Suction nozzle curved	$\checkmark$	$\checkmark$
730.059	Scrubbing brush PPN 0,6, Ø 51 cm	$\checkmark$	$\checkmark$
565.430	Chemical dosing system		$\checkmark$
565.535	Canister 5 l empty		$\checkmark$

Special acc	essories	RA505 IBCT (555.055)	RA505 IBCT (555.010)	
530.092	Set of 2 gel batteries à 12 V/105 Ah (C5) Eternity	$\checkmark$	$\checkmark$	
681.004	Filling up hose for fresh water, 1,6 m	$\checkmark$	$\checkmark$	
565.535	Canister 5 l empty	$\checkmark$		
565.267	Special wheel Supergrip	$\checkmark$	$\checkmark$	
555.083	Rubber blade oil and grease resistant	$\checkmark$	$\checkmark$	
555.080LT	Rubber blade standard	$\checkmark$	$\checkmark$	
555.070	Driving disc Ø 47 cm	$\checkmark$	$\checkmark$	
695.087.5	Pad red, Ø 50,8 cm (5 pieces) - more pads see page 53/54	$\checkmark$	$\checkmark$	
730.0595K	Scrubbing brush 5K, Ø 51 cm	$\checkmark$	$\checkmark$	
730.073	Exposed aggregate pavement brush, Ø 51 cm	$\checkmark$	$\checkmark$	
730.476	Silicium carbide brush, Ø 51 cm	$\checkmark$	$\checkmark$	



#### RA605-2

Shapely, robust scrubber dryer, ideal for hard and flexible floors for industries, retail and public environments. Two contra-redating brushes for streak-free cleaning. Automatic traction, as well as environmentally friendly chemical dosing with the Cleanfix-Dosing-System (optional), ensures a high user friendliness. Ideal for bigger surfaces. Art.: 565.055

Integrated battery charger and forward and backwards traction, without chemical dosing system, without battery

#### Art.: 565.010

•

•

•

•

Integrated battery charger and forward and backwards traction, with chemical dosing system, without battery

Easy handling suction nozzle

Easy understandable display

Integrated battery charger

High cleaning power

- Rostfrei Stainless
- - Easy to use



l arae	tank	opening
Luige	cunik	opening

1	

Clearly laid out control panel



Optional: chemical dosing



Floater with filter



Retainer for 5 liter canister

tional), ensures a high faces.	<ul> <li>Forward and backwards traction</li> <li>Automatic water dosing, depends on speed</li> <li>Chemical saving with Cleanfix dosing system (optional)</li> </ul>

Technical data	RA605-2	
Power supply	24 V DC	
Power brush motor	750 W	Larg
Power suction motor	400 W	
Vacuum	130 mbar	
Capacity fresh water tank	55	
Capacity dirty water tank	561	
Vacuum width	88 cm	
Working width	62 cm	y and the second s
Productivity rate theoretical	2500 m²/h	
Brush pressure	57 kg	
Weight without battery	113 kg	Cle
Weight with battery	190 kg	
Measurements I/w/h	138/64/113 cm	

Scope of delivery		RA605-2 (565.055)	RA605-2 (565.010)	
565.565A	Suction nozzle curved	$\checkmark$	$\checkmark$	
565.059	Scrubbing brush, Ø 31 cm (2 pieces needed)	$\checkmark$	$\checkmark$	
565.430	Chemical dosing system		$\checkmark$	
565.535	Canister 5   empty		$\checkmark$	

Special acc	essories	RA605-2 (565.055)	RA605-2 (565.010)	
530.092	Set of 2 gel batteries à 12 V/105 Ah (C5) Eternity	$\checkmark$	$\checkmark$	
681.004	Filling up hose for fresh water, 1,6 m	$\checkmark$	$\checkmark$	
565.535	Canister 5 l empty	$\checkmark$		
565.267	Special wheel Supergrip	$\checkmark$	$\checkmark$	
555.083	Rubber blade oil and grease resistant	$\checkmark$	$\checkmark$	
555.080LT	Rubber blade, standard	$\checkmark$	$\checkmark$	
565.070	Driving disc (2 pieces needed)	$\checkmark$	$\checkmark$	
693.052.5	Pad red, Ø 30,5 cm (5 pieces) - more pads see page 53/54	$\checkmark$	$\checkmark$	
565.0595K	Scrubbing brush 5K, Ø 30,5 cm (2 pieces needed)	$\checkmark$	$\checkmark$	
565.073	Exposed aggregate pavement brush, Ø 31 cm (2 pieces needed)	$\checkmark$	$\checkmark$	
565.074	Exposed aggregate pavement brush, fine Ø 31 cm (2 pieces needed)	$\checkmark$	$\checkmark$	
565.076	Silicium carbide brush, Ø 31 cm (2 pieces needed)	$\checkmark$	$\checkmark$	



#### **RA705 IBC**

Technical data

Power supply

Running time Brush pressure Weight with battery

Noise level

Power brush motor

Brush revolutions Capacity fresh water tank Capacity dirty water tank Vacuum width

Power suction motor

Working width Productivity rate theoretical

Measurements I/w/h

With a dirt tank of 106 liters, the machine cleans large / largest areas and achieves the best cleaning performance on any type of hard floor. Suitable for painted, tiled and all concrete floors. You will achieve perfect cleaning results in your workshops, warehouses, logistics and shopping centers, hospitals and many other places. Art.: 702.000 Integrated charger, without battery

• Simple control panel & ergonomic design

Extremely quiet at 67 dB

Brush & drive plate replacement are easy to handle

• Non-slip & chemical resistant wheels (special accessories)



Control panel



Filling opening fresh water tank



Dirty water tank with coarse dirt filter



Battery compartment



Charger



Suction nozzle curved



Double brush head

640 W
200 <sup>1</sup> /min
901
1061
115 cm
70 cm
2950 m²/h
up to 5 h
20-54 kg
350 kg
139/56/110 cm
67 dBA

**RA705 IBC** 24 V DC

500 W

•

•

Scope of delivery		RA705 IBC	
-	Suction nozzle curved	$\checkmark$	
702.059	Scrubbing brush (2 pieces needed)	$\checkmark$	
702.070	Driving disc for pad Ø 35,6 cm	$\checkmark$	

Special acc	essories	RA705 IBC	
701.092	4 Gel batteries of 6 V /180 Ah	$\checkmark$	
681.004	Filling up hose for fresh water, 1,6 m	$\checkmark$	
702.042	Special wheel Supergrip green	$\checkmark$	
702.081	Rubber blade oil and grease resistant	$\checkmark$	
702.080LT	Rubber blade, standard	$\checkmark$	
710.902.5	Pad red, Ø 35,6 cm (5 pieces) - more pads see page 53/54	$\checkmark$	

# RIDEEON SCRUBBER DRYERS

# **RIDE-ON SCRUBBER DRYER**



Art.: 566.000 Integrated charger, with batteries

#### RA565 IBC

- Compact and very maneuverable for narrow working areas, fits into any passenger elevator.
- High productivity: 6 km/h, 65 I tank capacity and up to 4 h operating time better than any walk-behind model.
- Simple operation, intuitive display integrated in the steering wheel.

Scope of delivery 566.091 2 bat

Special accessories 681.000 Tuyau d

566.070

566.059

566.048

566.040

566.902.5

- Brush ejection and pick-up at the touch of a button.
- Ideal for daily cleaning, low-noise suction motor with Eco function (55 dBA).
- Robust, chemical-resistant polypropylene tanks.
- Ergonomic access to the seat from both sides. Sitting position with comfortable pedal stop.

2 batteries gel 12 V/150 Ah (C5)

Brosse, Ø 56 cm

Suceur concave

Plateau d'entraînement Ø 56 cm pour pads

Tuyau de remplissage eau propre, 2 m

Set lamelles rouge, standard

Set lamelles résistant à l'huile et graisse

Pad red, Ø 56 cm (5 pieces) - more pads see page 53/54



Steering wheel with integrated display



Brush and suction nozzle operation



Filling opening (hose) and scale for fresh water tank



Filling opening (with bucket)

Technical data	RA565 IBC	
Power batteries	150 Ah (C5)	
Power brush motor	24 V / 550 W	
Power suction motor	24 V / 400 W	N I
Power drive motor	24 V / 300 W	
Capacity fresh water tank	651	2
Capacity dirty water tank	751	
Suction width	80 cm	
Working width	56 cm	
Productivity rate theoretical	3500 m²/h	
Brush diameter	Ø 56 cm	
Measurements I/w/h	126x50x105 cm	
Operation time max	4 h	
Grade level max.	8%	
Weight without battery	115 kg	

RA565 IBC

 $\checkmark$ 

 $\checkmark$ 

7

. /

7

/





Integrated charger



Discharge hose for dirty water



Dirty water tank, easy to clean



Slim design, fits into any passenger elevator

37

# **RIDE-ON SCRUBBER DRYER**



#### **RA805**

Our RA805 shows its power where we ask for maneuverability and speed. The RA805 drives through doors with a width of 80 cm, has a good turning circle and is 50% faster than a walk behind scrubber. Due to the four wheels, a drive in the back, the machine is comfortable low to get on. The construction of the machine is very stable and robust.

Art.: 800.015 Without chemical dosing system, without battery

Art.: 800.020 With chemical dosing system, without battery

- 4 wheels for better weight distribution
- Small turning circle due to almost 90°-wheel angle
- Speed-dependent water dosing
- Cleaning up to max. 15% incline/decline
- Spot/Eco mode

Technical data	RA805	1.1
Total power	2150 W	
Vacuum	110 mbar	and and the second s
Capacity fresh water tank	130	- Marcal 2021
Capacity dirty water tank	1351	
Vacuum width	105 cm	
Working width	76 cm	
Productivity rate theoretical	6400 m²/h	Machine open show- ing the batteries
Brush diameter	2 x 38 cm	ling the batteries
Turning circle	210 cm	
Measurements I/w/h	172/72/132 cm	
Operation time max.	approx. 4 h	
Weight without battery	295 kg	
Weight with battery	480 kg	

Scope of de	livery	RA805 without chemical dosing	RA805 with chemical dosing
800.059	Scrubbing brush, Ø 38 cm (2 pieces needed)	$\checkmark$	$\checkmark$
800.550	Suction nozzle curved	$\checkmark$	$\checkmark$
-	Chemical dosing system		$\checkmark$
565.535	Canister 5   empty		$\checkmark$

Special acc	essories			
800.092	4 Gel batteries à 6 V / 240 Ah	$\checkmark$	$\checkmark$	
686.800	Gel battery charger for Dryfit 24 V / 35 A	$\checkmark$	$\checkmark$	
565.535	Canister 5 l empty	$\checkmark$		
681.000	Filling up hose for fresh water, 2 m	$\checkmark$	$\checkmark$	
800.640	Filter for raw parts	$\checkmark$	$\checkmark$	
800.562	Fender wheel	$\checkmark$	$\checkmark$	
800.081	Rubber blade, oil resistant	$\checkmark$	$\checkmark$	
800.090	Rubber blade, oil resistant transparent	$\checkmark$	$\checkmark$	
800.080LT	Rubber blade, standard	$\checkmark$	$\checkmark$	
800.070	Driving disc (2 pieces needed)	$\checkmark$	$\checkmark$	
800.902.5	Pad red, Ø 38,1 cm (5 pieces) - more pads see page 53/54	$\checkmark$	$\checkmark$	
800.573	Exposed aggregate pavement brush (2 pieces needed)	$\checkmark$	$\checkmark$	
800.476	Silicium carbide brush (2 pieces needed)	$\checkmark$	$\checkmark$	
800.910	Water suction set	$\checkmark$	$\checkmark$	







Narrow turning radius



Scale for fresh water tank



Easy recharge of batteries

# **RIDE-ON SCRUBBER DRYER**



#### **RA905**

Our RA905 shows its power where we ask for maneuverability and speed. The machine is comfortable low to get on. The construction is very stable and robust. Safety is guaranteed due to the for wheels and a drive in the back. A 130 liter water capacity will offer the right quantity of water used for the cleaning task to be done.

Art.: 910.015 Without chemical dosing system, without battery

Art.: 910.020 With chemical dosing system, without battery

- 4 wheels for better weight distribution
- Small turning circle due to almost 90°-wheel angle
- Speed-dependent water dosing
- Cleaning up to max. 15% incline/decline
- Spot/Eco mode

Technical data	RA905	
Total power	2150 W	
Vacuum	110 mbar	
Capacity fresh water tank	1301	
Capacity dirty water tank	1351	Lague
Vacuum width	105 cm	
Working width	86 cm	
Productivity rate theoretical	7200 m²/h	Swiveling brush head
Brush diameter	2 x 43 cm	Swiveling brush head allows cleaning close to the edge
Turning circle	210 cm	
Measurements I/w/h	172/90/132 cm	
Operation time max.	approx. 4 h	
Weight without battery	313 kg	
Weight with battery	500 kg	

Scope of d	elivery	RA905 without chemical dosing	RA905 with chemical dosing
910.059	Scrubbing brush, Ø 43 cm (2 pieces needed)	$\checkmark$	$\checkmark$
800.550	Suction nozzle curved	$\checkmark$	$\checkmark$
-	Chemical dosing system		$\checkmark$
565.535	Canister 5   empty		$\checkmark$

Special acc	essories		
800.092	4 Gel batteries à 6 V / 240 Ah	$\checkmark$	$\checkmark$
686.800	Gel battery charger for Dryfit 24 V / 35 A	$\checkmark$	$\checkmark$
565.535	Canister 5 l empty	$\checkmark$	
681.000	Filling up hose for fresh water, 2 m	$\checkmark$	$\checkmark$
800.640	Filter for raw parts	$\checkmark$	$\checkmark$
800.562	Fender wheel	$\checkmark$	$\checkmark$
800.081	Rubber blade, oil and grease resistant	$\checkmark$	$\checkmark$
800.090	Rubber blade, oil and grease resistant, transparent	$\checkmark$	$\checkmark$
800.080LT	Rubber blade, standard	$\checkmark$	$\checkmark$
910.072	Rubber blade brush head, oil and grease resistant	$\checkmark$	$\checkmark$
910.080LT	Rubber blade brush head, standard	$\checkmark$	$\checkmark$
910.070	Driving disc (2 pieces needed)	$\checkmark$	$\checkmark$
694.322.5	Pad red, Ø 43 cm (5 pieces) - more pads see page 53/54	$\checkmark$	$\checkmark$
910.573	Exposed aggregate pavement brush (2 pieces needed)	$\checkmark$	$\checkmark$
910.476	Silicium carbide brush (2 pieces needed)	$\checkmark$	$\checkmark$
800.910	Water suction set	$\checkmark$	$\checkmark$





Solid protection system



Panel: Simple and functional



2 suction motors for maximum suction





# SCRUBBER DRYER ROBOTS





RA660 Navi XL

Lithium / 120 Ah

1110 x 850 x 1185 mm

66 cm 85 cm

up to 4 h

0.6 m/s

1101

1101

313 kg

Art.: 705.000

### RA660 Navi M

Art.: 707.000

#### The RA660 Navi M/XL can be deployed where cleanness and hygiene really matter, and it has to be cleaned cost-effectively. Equipped with a unique patented navigation system, three cleaning brushes (or pads) and a suction unit, RA660 Navi M/XL scrubs and vacuums independently and highly efficiently whenever you want.

- Optimized cleaning processes
- Maximum cleanness and hygiene
- Reduction of cleaning costs by up to 70 %



Clear and user-friendly display



Membrane tank



Disc brush



Pad red, driving disc



Option: Color customized

W	orking width brushes
W	orking width suction nozzle
Rı	inning time
B	ittery type / capacity
C	eaning speed
С	apacity fresh water tank
С	pacity dirty water tank
W	eight with battery
М	easurements I/w/h

For more information see
cleanfix-robotics.com

. .

RA660 Navi M

Lithium / 120 Ah

960 x 850 x 900 mm

66 cm

85 cm

up to 4 h

0.6 m/s

260 kg

45 I

45 I

**RA660 Navi XL** 



Clear and user-friendly display



Start Screen







Built for autonomous cleaning. Robots can clean in up to 1.2m narrow aisles and change direction on the spot.



Docking station for autonomous 24/7 cleaning

Scope of de	livery	RA660Navi M	RA660 Navi XL
705.059	Set of disc brushes (3 pieces)	$\checkmark$	
705.080LT	Rubber blade standard	$\checkmark$	
706.056	Battery charger 24 V /3.2 kW	$\checkmark$	
706.170	Battery set Lithium	$\checkmark$	
707.052	High Power battery charger 24 V /3.2 kW		$\checkmark$
707.050	1 Lithium battery 24 V / 120 Ah		$\checkmark$
705.220	Canister 2,5 l	$\checkmark$	
565.535	Canister 5 I		$\checkmark$

Special acc	essories	RA660Navi M	RA660 Navi XL
705.070	Driving disc (set of 3 pieces)	$\checkmark$	$\checkmark$
705.075	Joystick with cable	$\checkmark$	
705.081	Rubber blade oil and grease resistant	$\checkmark$	$\checkmark$
705.913	Pad red, Ø 23 cm (3 pieces needed) more pads see page 53/54	$\checkmark$	$\checkmark$
705.058	Scrubbing brush nylon soft (set of 3 pcs.)	$\checkmark$	
705.059 5K	Disc brushes 5K (set of 3 pcs.)	$\checkmark$	
705.061	Pre-sweep brush	$\checkmark$	$\checkmark$
705.450	Set with 1 spot, blue light	$\checkmark$	$\checkmark$
705.611	Special wheel Antigliss, green (2 pieces needed)	$\checkmark$	$\checkmark$
565.267	Special wheel Supergrip (2 pieces needed)	$\checkmark$	$\checkmark$
705.163	Silent Kit (reduced volume)	$\checkmark$	$\checkmark$
705.251	Emptying hose 2 m	$\checkmark$	$\checkmark$





Scrubby

The Scrubby machine cleans effectively. It offers you easy and comfortable cleaning in all kinds of difficult places like stairs, walls and narrow areas without the annoying presence of electric cables. With improved battery technology and quick charger.

Technical data

Working width

Working height

Battery charging time

Telescopic stick length

Cable length

Running time

Weight

715.030

715.057

718.906

Scrubbing brush, Ø 18 cm

Pad holder fix, Ø 14,5 cm

Micro fibre pad, Ø 33 cm

Polishing pad white, Ø 33 cm (1 piece)

Brush speed / Oscillation speed

Total power



#### FloorMac

This extremely handy, only 33 cm wide single-disc machine was developed especially for small areas, as well as stairs. Whether cleaning or polishing, whether parquet or stone floors, you will achieve the best results. In addition, a water tank facilitates the dosage during cleaning work.

FloorMac

1450 <sup>1</sup>/min

33 cm

25 cm

7,5 m

13 kg

290 W/230 V

#### **Oscillating drive**

Scrubby

350 <sup>1</sup>/min

18 cm

55 min

110 – 137 cm

5 kg (with battery)

0,5 h

The cleaning brush or the cleaning pad and its drive plate are mounted eccentrically and are moved at 1450 oscillations per minute. These movements lead to unique cleaning results.



Cylinder brush



Battery transformer with cable 230 V



Also reaches dirt in joints



Edge cleaning

Pad holder	trength handle	14,5 cm	< 2,5 m/s <sup>2</sup>	
Noise level	3		63,5 dBA	
Scope of d	lelivery	Scrubby	FloorMac	
<b>Scope of d</b> 190.056	lelivery Floor cleaner, 1 liter	Scrubby	FloorMac ✓	
		Scrubby	FloorMac ✓ ✓	
190.056	Floor cleaner, 1 liter	Scrubby ~	FloorMac ✓ ✓	
190.056 190.057	Floor cleaner, 1 liter Parquet polish, 0.5 liter		FloorMac ✓ ✓	



Ideal for parquet



Oscillating drive



Brush ring

Special accessories		Scrubby	FloorMac
715.015	Battery-Transformer with cable, 230 V	$\checkmark$	
300.010.10	Pad red, Ø 16,5 cm (10 pcs.) - more pads see page 53/54	$\checkmark$	
715.032	Cylindrical brush 15 cm	$\checkmark$	
715.031	Silicium carbide brush, 18 cm	$\checkmark$	
715.033	Shampoo brush, 18 cm NY 0.50	$\checkmark$	
718.902.5	Cleaning pad red, Ø 33 cm (5 pieces) - more pads see page 53/54		$\checkmark$
718.059	Brush ring		$\checkmark$



Art.: 726.000

#### **PowerDisc LS**

The standard machine, suitable for basic and maintenance cleaning. Very quiet operation, thanks to belt drive. Optional additional weight available.



Art.: 741.000 Picture with solution tank, 14 | (accessories)

#### R44-180

The professional choice for heavy duty scrubbing, spray cleaning and stripping of hard floors. Well balanced, easy to use and fatigue-free operation. Its Poly-V-Belt-Drive gives exceptionally low noise levels. The solid aluminum construction provides durability and extended life.

Technical data	PowerDiscLS	R44-180	
Total power	1200 W / 230 V	1200 W/230 V	
Brush revolutions	155 <sup>1</sup> /min	180 <sup>1</sup> /min	
Working width	44 cm	44 cm	
Working height	37 cm	33 cm	
Cable length	12,5 m	12,5 m	
Weight brush included	30 kg	34 kg	D// 100 0
Vibration strength handle	< 2,5 m/s <sup>2</sup>	< 2,5 m/s <sup>2</sup>	R44-180: Carpet cleaning
Protection class	I/IPX4	I/IPX4	cledining
Torque	68 Nm	65 Nm	
Noise level	55 dBA	58 dBA	

Special accessories		PowerDiscLS	R44-180	
719.000	Solution tank, 14 l	$\checkmark$	$\checkmark$	
726.067	Inside weight 2 kg (2 pieces needed)	$\checkmark$		
741.650	Vacuum ring, Ø 44,0 cm	$\checkmark$	$\checkmark$	
742.070	Driving disc, Ø 39 cm	$\checkmark$	$\checkmark$	
742.070A	Driving disc, Ø 39 cm with bristles	$\checkmark$	$\checkmark$	
694.322.5	Pad red, Ø 43 cm (5 pieces) - more pads see page 53/54	$\checkmark$	$\checkmark$	
742.059	Scrubbing brush PPN 0,6, Ø 43 cm	$\checkmark$	$\checkmark$	
742.0595K	Scrubbing brush 5K, Ø 43 cm	$\checkmark$	$\checkmark$	
742.073	Exposed aggregate pavement brush, Ø 43 cm	$\checkmark$	$\checkmark$	
742.074	Shampooing brush PPN 0.3	$\checkmark$	$\checkmark$	
742.076	Silicium carbide brush	$\checkmark$	$\checkmark$	
Z481Z	Steel wool ring for crystallization		$\checkmark$	
742.078	Additional weight, 8 kg, incl. screws		$\checkmark$	



Fully adjustable telescopic handle



Exposed aggregate pavement brush



Steel wool ring



#### **Duo Speed**

Duo-Speed single disc machine that handles stripping or scrubbing as well as high speed spray cleaning or polishing. Two adjustable brush-speeds (190 or 380 rpm) for efficient and cost-effective maintenance of virtually all floors.

Technical data	Duo Speed	100
Total power	1200–1500 W / 230 V	190 0 38
Brush revolutions	190/380 <sup>1</sup> /min	2
Working width	44 cm	
Working height	33 cm	7873
Cable length	12,5 m	
Weight brush included	39 kg	
Vibration strength handle	< 2,5 m/s <sup>2</sup>	Main Switc
Protection class	I/IPX4	
Torque	65/40 Nm	
Noise level	65 dBA	

Special accessories		Duo Speed	
719.000	Solution tank, 14 l	$\checkmark$	
741.650	Vacuum ring, Ø 44 cm	$\checkmark$	
780.920	Vacuum unit AS 05	$\checkmark$	
752.900	Spraymaster, 1 liter	$\checkmark$	
742.070	Driving disc, Ø 39 cm	$\checkmark$	
742.070A	Driving disc, Ø 39 cm with bristles	$\checkmark$	
752.070	Driving disc High-Speed with rubber element	$\checkmark$	
752.070A	Driving disc High-Speed with protection ring	$\checkmark$	
790.070A	Driving disc High-Speed, Duo	$\checkmark$	
694.322.5	Pad red, Ø 43 cm (5 pieces) - more pads see page 53/54	$\checkmark$	
742.059	Scrubbing brush PPN 0,6, Ø 43 cm	$\checkmark$	
742.0595K	Scrubbing brush 5K, Ø 43 cm	$\checkmark$	
742.072	Polishing brush (Mexican Fiber)	$\checkmark$	
742.073	Exposed aggregate pavement brush, Ø 43 cm	$\checkmark$	
742.074	Shampooing brush PPN 0.3	$\checkmark$	
742.076	Silicium carbide brush	$\checkmark$	
742.078	Additional weight, 8 kg, incl. screws	$\checkmark$	





Additional weights



Driving disc High-Speed duo





Art.: 726.010



Art.: 751.000 Picture with Spraymaster (accessories)

#### **PowerDisc HS**

Caring and polishing with PowerDisc HS – HS stands for high speed. At 410 RPM, the machine puts the sparkle back in many places – not just the laminated / wood floor, but the mood of the janitor too. The Power Disc HS is ideally suited to spray cleaning too. This method is advisable for stains and worn care dressings.

#### R44-450 High-Speed

High speed machine, effective, efficient, quiet and with no vibrations. For the maintenance cleaning with cleaning emulsion and super pad for high-gloss polishing. The balance is excellent and the solid aluminum construction provides durability and extended lifetime.

Technical data	PowerDisc HS	R44-450	
Total power	1200 W / 230 V	1500 W/230 V	
Brush revolutions	410 <sup>1</sup> /min	450 <sup>1</sup> /min	
Working width	44 cm	44 cm	
Working height	37 cm	33 cm	
Cable length	12,5 m	12,5 m	
Weight incl. driving disc	30 kg	39 kg	
Protection class	I/IPXO	I/IPXO	
Torque	29 Nm	26 Nm	
Vibration strength handle	<2,5 m/s <sup>2</sup>	<2,5 m/s <sup>2</sup>	
Noise level	55 dBA	62 dBA	

Special acc	essories	PowerDisc HS	R44-450	
741.650	Vacuum ring, Ø 44,0 cm	$\checkmark$	$\checkmark$	
780.920	Vacuum unit AS 05	$\checkmark$	$\checkmark$	
752.900	Spraymaster, 1 liter	$\checkmark$	$\checkmark$	
752.070	Driving disc High-Speed	$\checkmark$	$\checkmark$	
752.070A	Driving disc High-Speed with protection ring	$\checkmark$	$\checkmark$	
790.070A	Driving disc High-Speed with rubber element	$\checkmark$	$\checkmark$	
694.322.5	Pad red, Ø 43 cm (5 pieces) - more pads see page 53/54	$\checkmark$	$\checkmark$	
694.326	Pad High-Speed (natural fiber)	$\checkmark$	$\checkmark$	
742.072	Polishing brush (Mexican fiber)	$\checkmark$	$\checkmark$	
742.078	Additional weight, 8 kg, incl. screws		$\checkmark$	



oump



Polishing brush Mexican Fibre



Driving disc High Speed



Driving disc High Speed, Duo



Product overview 2024 cleanfix.com 46



726.020

#### **PowerDisc HD**

**Technical data** 

Brush revolutions

Working width

Working height

Protection class

Scope of delivery 726.067

Special accessories

Torque

726.410

639.731

639.732

639.733

639.734

639.737

639,738

639.739

639.741

719.000

741.650

747.650

742.069

742.070

742.070A

694 322 5

742.059

742.073

742.074

742.076

Z481Z

742.068

742.080

742 088

726.415

3611478

742.088A

Noise level

Weight brush included

Vibration strength handle

Inside weight 2 kg (2 pieces needed)

Weight with holder complete 9,8 kg

Sanding paper corn 60

Sanding paper corn 80

Sanding paper corn 100

Sanding paper corn 120

Sanding net corn 60

Sanding net corn 80

Sanding net corn 100

Sanding net corn 150

Vacuum ring, Ø 44,0 cm

Driving disc for grinding

Driving disc, Ø 39 cm with bristles

Scrubbing brush PPN 0,6, Ø 43 cm

Steel wool ring for crystallization

Shampooing brush PPN 0,3\*

Silicium carbide brush

Grinding disc for wood

Grinding plate Quadro

Additional weight, 5,7 kg

Pad red, Ø 43 cm (5 pieces) - more pads see page 53/54

Sanding paper corn 100, Ø 15 cm, to grinding plate Quadro

Sanding paper corn 40, Ø 15 cm, to grinding plate Quadro

Exposed aggregate pavement brush, Ø 43 cm

Set of 2 additional weights (8 kg), incl. screws

Driving disc, Ø 39 cm

Solution tank, 14 l

Vacuum skirt

Cable length

Total power

The PowerDisc HD is designed for the toughest demands. HD stands for heavy duty. It makes no difference if the job is sanding laminated/wood floors, wet scrubbing of hard floors or crystallizing marble: you get a first-class result with the removable 9.8 kg standard weight. In addition, another two weights of 4 kg each can be fitted. Power pure and simple. To transport, simply remove the standard weight.



R44-120

PowerDisc HD

1200 W / 230 V

43 kg (51 kg with additional weight)

160 <sup>1</sup>/min

44 cm

37 cm

12,5 m

< 2,5 m/s<sup>2</sup>

I/IPX4

68 Nm

55 dBA

 $\checkmark$ 

1

 $\checkmark$ 

 $\checkmark$ 

 $\checkmark$ 

 $\checkmark$ 

1

./

 $\checkmark$ 

1

 $\checkmark$ 

 $\checkmark$ 

 $\checkmark$ 

 $\checkmark$ 

7

 $\checkmark$ 

PowerDisc HD

PowerDisc HD

This special single disc machine with a six-pole magnetic motor and a strengthened torsion, does a brilliant job in renovate wooden floors and is perfect to crystallize natural stone floors.

R44-120

120 <sup>1</sup>/min

44 cm

33 cm

12,5 m

39 kg

I/IPX4

102 Nm

58 dBA

R44-120

R44-120

 $\checkmark$ 

1

 $\checkmark$ 

 $\checkmark$ 

1

 $\checkmark$ 

 $\checkmark$ 

1

 $\checkmark$ 

 $\checkmark$ 

1

./

 $\checkmark$ 

< 2,5 m/s<sup>2</sup>

1600 W/230 V



Easy fitting of the sanding plate



Easy mounting of the solution tank



To transport, simply remove the standard weight



Driving disc Quadro



Piece for suction unit



Wood grinding disc

\* Only for use without weights

#### Product overview 2024 cleanfix.com 47

E44 Excenter

into any corner.



Art.: 750.001 Picture with special accessories weights and solution tank



E50x35 Excenter

Art.: 750.000 Picture with special accessories weights and solution tank



Lift the wheels off the ground to leave



upside down to get max. weight on the ground



Brush head set up for optimal storage



Weights easily adaptable (special accessories)



Fully adjustable telescopic handle




Locking with detent pins (special accessories)









Scope of delivery		E44 Excenter	E50x35 Excenter	
-	Pad red, Ø 43 cm (5 pieces)	$\checkmark$		
-	Pad red 350x500 (5 pieces)		$\checkmark$	

Special acc	essories	E44 Excenter	E50x35 Excenter
750.595	Additional weight 26 kg	$\checkmark$	
750.596	Additional weight 25 kg		$\checkmark$
750.586	Kit detent pins	$\checkmark$	$\checkmark$
719.000	Solution tank 14l	$\checkmark$	$\checkmark$
747.650	Splash guard	$\checkmark$	
694.322.5	Pad red, Ø 43 cm (5 Stk.) - more pads see page 53/54	$\checkmark$	
750.585.5	Pad red 350x500 (5 Stk.) - more pads see page 53/54		$\checkmark$
750.610	Sanding net 35x50 cm grid 60		$\checkmark$
750.611	Sanding net 35x50 cm grid 80		$\checkmark$
750.612	Sanding net 35x50 cm grid 100		$\checkmark$
750.613	Sanding net 35x50 cm grid 150		$\checkmark$



Lift the wheels off the ground to leave no running marks



Turn the handle upside down to get max. weight on the ground



Brush head set up for optimal storage



Weights easily adaptable (special accessories)



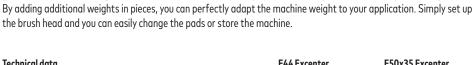
Fully adjustable telescopic handle



Locking with detent pins (special accessories)



Product overview 2024 cleanfix.com 48



Technical data	E44 Excenter	E50x35 Excenter
Total power	1100 W / 230 V	1100 W / 230 V
Movements	2720 <sup>1</sup> /min	2720 <sup>1</sup> /min
Surface pressure on the floor	39 gr/cm <sup>2</sup>	39 gr/cm <sup>2</sup>
Working width	ø44 cm	50 x 35 cm
Working height	33 cm	33 cm
Cable length	12,5 m	12,5 m
Weight net / incl. additional weights	40 kg / 66 kg	44 kg / 69 kg
Vibration strength handle	< 2,4 m/s <sup>2</sup>	< 2,4 m/s <sup>2</sup>
Protection class	I/IPX4	I/IPX4
Torque	3.8 Nm	3.8 Nm
Noise level	78 dBA	78 dBA

With the weight of 66 kg for E44 Excenter / 69 kg for E50x35 Excenter (incl. additional weight) as well as 2720 <sup>1</sup>/min you have the perfect cleaning result for almost all floors (concrete - and natural stone, PVC, tile, safety floors as well as parquet). You can not only (deep) clean, sanding but also peel coatings. The square design makes them perfectly fit

Our patented handle adjustment as well as the large transport wheels for easy transportation are great advantages. Also useful are the two detents (750.586 kit detent pins) on the body that allow you to either lift the wheels off the

ground to leave no running marks or turn the handle completely upside down to get maximum weight on the ground.

# **VACUUM UNIT**



R53-1100/Ultra High-Speed

Super-fast – forward and backwards – the Cleanfix ultra-high speed machine surfs over the floor. Optimum pressure for quality floors, ideal for polishing and spray-cleaning. With integrated pad holder and dust ring.



**AS05** 

Vacuum unit for the vacuuming of residue from polishing and sanding.

Suitable to	
R44-120	
R53-1100	
R44-450	
PowerDisc HS	
Duo Speed	

Technical data	R53-1100	AS05	
Total power1	1320 W/230 V	650 W / 230 V	
Vacuum		250 mbar	
Volume dustbag		4,5	
Brush revolutions	1100 <sup>1</sup> /min	145 rpm	
Working width	53 cm	43 cm	
Working height	15/35 cm	24 cm	
Cable length	20 m	12.5 m	Guide wheel with brush pressure adjusting
Weight incl. driving disc	46 kg	39 kg	pressure adjusting
Protection class	I/IPXO	I/IPX4	56.61
Torque	12 Nm	44 Nm	
Noise level	67 dBA	57 dBA	

Scope of delivery	R53-1100	AS05
<ul> <li>Paper dustbag (1 piece)</li> </ul>		$\checkmark$

Special acc	essories	R53-1100	AS05	
025.431	Fleece dustbag (5 pieces)		$\checkmark$	
025.435	Textile dustbag		$\checkmark$	
695.086	Pad High-Speed, Ø 50,8 cm (natural fibre)	$\checkmark$		
752.900	Spraymaster, 1 liter	$\checkmark$		
782.650	Vacuum ring, Ø 53,0 cm	$\checkmark$		





Machine with inte-grated driving disc



Spraymaster 1 liter



Vacuum unit mounted

# SWEEPING / VACUUM SWEEPING MACHINES

mannmmmmmm

CREASE BELLE

cleanfix

1112

mmmmmmm

# **SWEEPING / VACUUM SWEEPING MACHINES**



Compact manual sweeper for medium sized surfaces



Whether inside or out, the hand-guided vacuum sweeper KS650 IBC

KS650 IBC

KS650 IBC

removes dirt and dust from all hard floors. It can also clean carpets with

the carpet set. The machine is very maneuverable, easy to push thanks

**KS650 IBC** 

Art.: 065.000 without battery

#### **HS770**



Easy emptying of the dirt tank



Adjusting screw for side brush



Adjusting screw for main brush



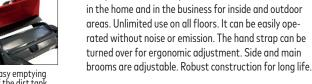
Handle ergonomic adjustable




Special accessories stick holder and gripper



Optimal transport of the dirt due to dustpan principle







Scope of delivery

**Special accessories** 905.011B

077.269

077.740

065.142

065.171

065.193

065.199

803.502

066.092

065.190

065.010

Main brush roller

Main brush roller

Gripper 90 cm

Stick holder

Carpet set:

Discharge signal indicator

Side brush for indoor use

On-board charger 12V/9A

Gel battery 12 V / 85 Ah (C5)

deflector wheel, fibrous sieve,

fender guide rail, bail complete,

Side brush for outdoor use

micro switch with cable, various screw nuts and cable binder

Side brush

nical data	HS770	KS650 IBC
power		750 W/12 V
ontainer volume	32	351
ontainer weight		25 kg
area		1,5 m <sup>2</sup>
ing width	77 cm	71 cm
ion drive		infinitely variable
uctivity rate theoretical		
side brush		3525 m²/h
out side brush		2525 m²/h
ping speed		5,0 km/h
orush	adjustable	
- brush	adjustable	
ery charging time		12 h
ht	18 kg	122 kg (with battery)
urements I/w/h	96 / 80 / 101 cm (with handle)	110 / 71 / 72 cm

HS770

HS770

 $\checkmark$ 



Easy removal of dirt container



Battery and on-board charger display discharge protection



to its traction drive and highly efficient with a cleaning speed of 5 km/h. The overhead projection principle ensures that the dirt container is filled optimally. Because the KS650 IBC is battery-operated and fitted with an on-board charger it gives off no harmful emissions.

Lever for raising/ lowering side brush

# **RIDE-ON VACUUM SWEEPING MACHINES**



#### **KS1100 B**

This compact and robust ride-on vacuum sweeper is made for medium and large areas, especially indoor. The machine represents simplicity and robustness in its most sophisticated form. It is small enough to fit into an elevator and is maneuverable enough to reach the tight corners. The large filter, a large flap and the climbing rate over 20% are other strong points of the KS1100 B.

KS1100 B / KS110 B HD Technical data Working width with side brushes / without side brushes 116 / 70 cm Side brush diameter 44 cm Sweeping principle overthrow Hopper 601 Filter material Polyester Filter area 3,9 m<sup>2</sup> Filter cleaning electrical filter shaker 230 cm Turning circle 24V 180Ah Motor power supply battery 1550 / 1000 / 1220 mm Measurements I/w/h 240 kg Weight without battery Speed 0 – 7,2 km/h Running hours 4,5 h Productivity rate theoretical approx. 8000 m<sup>2</sup>/h Battery charging time 12 h Side brushes 2 20% Climbing rate max.

Scope of de	livery	KS1100 B / KS110 B HD	
080.059	Side brush standard, ø47,5 cm, with bristle PP 0.8, 3 rows (2 pieces needed)	$\checkmark$	
080.222	Filter complete polyester	$\checkmark$	
080.501	Main brush roller standard, 70 cm, with bristle PP 0.9	$\checkmark$	

Special ac	cessories	KS1100 B / KS110 B HD	
080.130	Reflector Kit	$\checkmark$	
701.651	4 Gel batteries à 4 x 6 V / 180 Ah (incl. connection cable)	$\checkmark$	
710.655	Gel battery charger 24 V / 25 A	$\checkmark$	
Outside us	se only		
080.060	Side brush, ø47,5 cm, with bristle PP 0.8 + steel 0.8, 3 rows	$\checkmark$	
080.504	Main brush roller, 70 cm, with bristles PP 0.9 + steel 0.9	$\checkmark$	
Inside use	only		
080.061	Side brush, ø47,5 cm, with bristles Tampico, 3 rows	$\checkmark$	
080.498	Main brush roller, 70 cm, with bristles Tampico	$\checkmark$	
In- and ou	tside use		
080.059	Side brush standard, ø47,5 cm, with bristles PP 0.8, 3 rows (2 pieces needed)	$\checkmark$	
080.499	Main brush roller, 70 cm, with bristles PP 0.9, double bristled	$\checkmark$	



Clear and convenient operating console







Easy to change the brushes



The filters can be changed without tools



The inside of the machine



Adjustable ergonomic seat




Side brush standard



Main brush

# PADS





### **Pads Standard**

Diameter	165 mm 6.5"	200 mm 8"	230 mm <sup>1)</sup> 9"	305 mm 12"	330 mm 13"	356 mm 14"	381 mm 15"	432 mm 17"	508 mm 20"	560 mm 22"	350x500 mn
Standard Pad, white											
Article no.	300.040.10	405.905.5	705.963	693.051.5	718.901.5		800.906.5	694.321.5	695.090.5		750.590.5
Packaging [piece]	10	5	1	5	5		5	5	5		5
Standard Pad, red											
Article no.	300.010.10	405.901.5	705.913	693.052.5	718.902.5	710.902.5	800.902.5	694.322.5	695.087.5	566.902.5	750.585.5
Packaging [piece]	10	5	1	5	5	5	5	5	5	5	5
Standard Pad, blue											
Article no.	300.025.10	405.902.5	705.914	693.053.5	718.900.5	710.903.5	800.903.5	694.323.5	695.088.5	566.903.5	750.587.5
Packaging [piece]	10	5	1	5	5	5	5	5	5	5	5
Standard Pad, green											
Article no.		405.903.5			718.899.5			694.336.5			750.588.5
Packaging [piece]		5			5			5			5
Standard Pad, brown											
Article no.	300.020.10			693.054.5		710.904.5	800.904.5	694.324.5	695.089.5	566.904.5	
Packaging [piece]	10			5		5	5	5	5	5	
<u> </u>											
Standard Pad, black Article no.			705.962	693.055.5		710.905.5		694.325.5	695.093.5	566.905.5	750.594.5

Article no.	705.962	693.055.5	710.905.5	694.325.	695.093.5	566.905.5	750.594.5
Packaging [piece]	1	5	5	5	5	5	5

## Pad lambswool

Diameter	230 mm <sup>1)</sup> 9"					
Lambswool						
Article no.	705.968					
Packaging [piece]	1					

 $^{1\!\!0}\,$  3 pieces are required for the scrubber dryer robots RA660 Navi M and XL

# PADS



## Pads Bright'n Water / Melamine / Microfiber

Diameter	165 mm 6.5"	230 mm <sup>1)</sup> 9"	305 mm 12"	330 mm 13"	356 mm 14"	370 mm 14.5"	381 mm 15"	406 mm 16"	432 mm 17"	508 mm 20"
Bright'n Water Pad, green										
Article no.		705.960	693.056						694.334	695.092
Packaging [piece]		1	1						1	1
Bright'n Water Pad, yellow										
Article no.		705.961							694.333	
Packaging [piece]		1							1	
Bright'n Water Pad, red										
Article no.									694.331	
Packaging [piece]									1	
Bright'n Water Pad, white										
Article no.									694.332	
Packaging [piece]									1	
Bright'n Water Pad, blue										
Article no.									694.335	
Packaging [piece]									1	
Melamine Pad										
Article no.				693.306.5		693.700.5		694.067.5	694.329.5	695.085.5
Packaging [piece]				5		5		5	5	5
Microfiber Pad										
Article no.	300.030		693.057 <sup>2)</sup>	718.906 <sup>3)</sup>			800.907		694.327	695.091
									094.327 1	
Packaging [piece]	1		1	1			1		T	1

# Pads High-Speed / Queen-Bonnet

Diameter	165 mm 6.5"	230 mm 9"	305 mm 12"	330 mm 13"	356 mm 14"	370 mm 14.5"	381 mm 15"	406 mm 16"	432 mm 17"	508 mm 20"
High-Speed Pad (natural fiber	)									
Article no.									694.326	695.086
Packaging [piece]									1	1
Queen-Bonnet Pad (carpet pa	d)									
Article no.	-,			718.905					694.328 <sup>4)</sup>	
									4	

 $^{1\!\mathrm{O}}\,$  3 pieces are required for the scrubber dryer robots RA660 Navi M and XL

<sup>2)</sup> without hole white/blue

<sup>3)</sup> without hole

 $^{4)}\,$  Use only without weight. Use only with driving disc, Ø 39 cm bristled (742.070A).

Further pads on request



Headquarters Cleanfix Reinigungssysteme AG Stettenstrasse 15 9247 Henau-Uzwil / SG Phone +41 71 955 47 47 info@cleanfix.com

www.cleanfix.com